

ITEM #:	QTY:
MODEL #:	
PROJECT NAME:	

3601 S. Banker St. Effingham, IL 62401 • P.O. BOX 609 • Ph: (888) 431-2667 • Fax: (800) 433-2667

PRO-BOWL HAND SINKS - HANDS FREE





FEATURES:

- ONE PIECE DEEP DRAWN BOWL
- ALL SINK BOWLS HAVE LARGE LIBERAL RADII CORNERS
- INCLUDES BASKET DRAIN

CONSTRUCTION:

 BOWL: STAINLESS STEEL TOPS ARE TIG WELDED, EXPOSED WELDS ARE POLISHED TO MATCH ADJACENT SURFACE.



PBHS-W-KVMB-1



PBHS-W-KVMB-SSP

MATERIAL:

- BOWL: TYPE 300 STAINLESS STEEL POLISH, SATIN FINISH
- BRACKET: TYPE 300 STAINLESS STEEL POLISH, SATIN FINISH



PBHS-W-1616



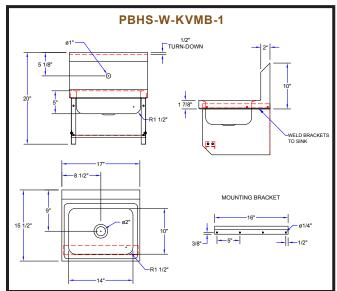
PRO-BOWL HAND SINKS

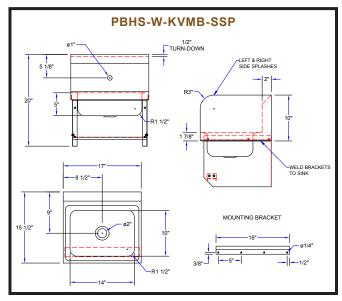
THE BOWLING CHING				
MODEL#	QTY			
PBHS-W-KVMB-1				
PBHS-W-KVMB-SSP				
PBHS-W-1616				
PBHS-W-1616-SSLR				

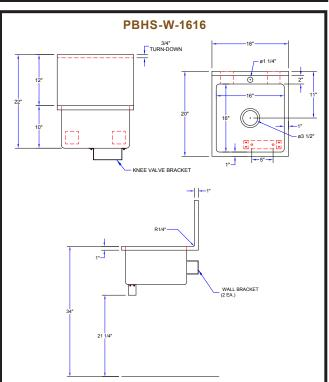
OPTIONAL ACCESSORIES

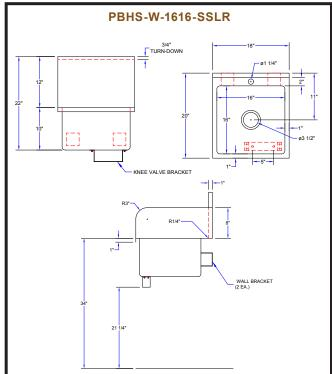
DESCRIPTION	QTY				
FAUCETS					
SIDE SPASH					
ADA WRIST BLADES					
TOWEL DISPENSER					
LEVER WASTES					
OVER FLOWS					
P-TRAPS					

DETAILED SPECIFICATIONS









PRO-BOWL HAND SINKS

MODEL#	BOWL SIZE (LxWxD)	DRAIN SIZE	FAUCET LOCATION	SIDE SPLASH
PBHS-W-KVMB-1	14" X 10" X 5"	1-7/8"	1 HOLE CENTERED (GOOSE NECK SPOUT & KNEE VALVES INCLUDED.)	N/A
PBHS-W-KVMB-SSP	14" X 10" X 5"	1-7/8"	1 HOLE CENTERED (GOOSE NECK SPOUT & KNEE VALVES INCLUDED.)	LH & RH
PBHS-W-1616	16" X 16" X 10"	3-1/2"	DECK MOUNT: 1 HOLE CENTERED	N/A
PBHS-W-1616-SSLR	16" X 16" X 10"	3-1/2"	DECK MOUNT: 1 HOLE CENTERED	LH & RH

SOME UNITS SHIP UNASSEMBLED FOR REDUCED SHIPPING COST. ALL DIMENSIONS ARE TYPICAL. TOLERANCE +/- .500" John Boos & Co. is constantly engaged in a program of improving products and therefore reserves the right to change specifications without prior notice.





