

ITEM #:	QTY:
MODEL #:	
PROJECT NAME:	

3601 S. Banker St. Effingham, IL 62401 • P.O. BOX 609 • Ph: (888) 431-2667 • Fax: (800) 433-2667

"S16MS" MACHINE STANDS W/ STAINLESS STEEL BASE NSF





FEATURES:

- 16GA TYPE 300 STAINLESS STEEL TOP WITH #4 POLISH,
- REINFORCED WITH A 1/2" CHANNEL RUNNING ENTIRE LENGTH OF TABLE
- BRACING ADJUSTABLE TO DESIRED HEIGHT
- ADJUSTABLE BULLET FEET
- SHIPPED KNOCKED-DOWN, EASY TO ASSEMBLE

MATERIAL:

TOP: 16GA STAINLESS STEEL

> TYPE 300 STAINLESS STEEL WITH #4 POLISH, SATIN FINISH

BRACING: 1-1/4" ROUND O.D. 18GA

TUBULAR STAINLESS STEEL

GUSSETS: STAINLESS STEEL

 FEET: 1" ADJUSTABLE BULLET FEET

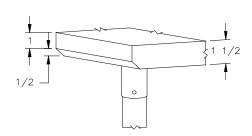
CONSTRUCTION:

TOP: STAINLESS STEEL TOPS

> ARE TIG WELDED, **EXPOSED WELDS ARE** POLISHED TO MATCH ADJACENT SURFACE

· BASE: MIG WELDED STAINLESS

FRAME



STALLION SAFETY EDGE



"S16MS" 16GA MACHINE STANDS W/ STAINLESS STEEL BASE

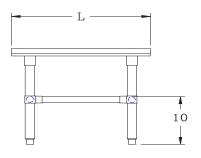
20" WIDE	QTY	24" WIDE	QTY	30" WIDE	QTY
S16MS06		S16MS07		-	
S16MS08		S16MS09		S16MS10	

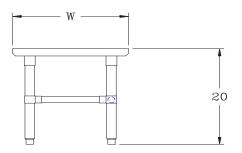
OPTIONAL ACCESSORIES

DESCRIPTION	QTY
WELDED SET-UP	

"S16MS" MACHINE STANDS W/ STAINLESS STEEL BASE DETAILED SPECIFICATIONS







"S16MS" 16GA MACHINE STANDS W/ STAINLESS STEEL BASE

LENGTH	20" WIDE	WT. (LBS)	24" WIDE	WT. (LBS)	30" WIDE	WT. (LBS)
24"	S16MS08	31	S16MS07	34	-	-
30"	S16MS08	36	S16MS09	38	S16MS10	42

SOME UNITS SHIP UNASSEMBLED FOR REDUCED SHIPPING COST. ALL DIMENSIONS ARE TYPICAL. TOLERANCE +/- .500" John Boos & Co. is constantly engaged in a program of improving products and therefore reserves the right to change specifications without prior notice.

