

# DECORATIVE REFUSE AND RECYCLING SOLUTIONS

Co (all ould's Villan

# **DESIGNED TO STAND**

## THE TEST OF TIME

Built to stand up to any environment with long-lasting quality and classic designs to complement facility aesthetics.







### **TIMELESS DESIGNS**

Clean, functional waste and recycling containers complement any facility's aesthetic.

### **HIGH-QUALITY CRAFTSMANSHIP**

Durable construction ensures containers stand up to the rigors of everyday commercial use.

### THE PERFECT FIT

A variety of shapes, sizes, styles, colors, and waste streams are available to meet your facility's space, design and sustainability needs.


Rubbermaid

# SOLUTIONS FOR ALL FRONT OF HOUSE NEEDS

Enhance your facility with durable, classic containers that are built for the commercial environment.

Complete States

4



### INDOOR

Pages 6–27

- Configure<sup>™</sup>
- Sustain
- Silhouettes
- Refine
- Elevate<sup>™</sup>
  Classics
- Defenders<sup>®</sup>
- Impressions<sup>™</sup>
- Half Rounds
- Crowne
- Atrium®
- Round Tops
- Metallic Series
- Eclipse
- Marshal<sup>®</sup> Classic

### OUTDOOR

#### Pages 28–35

- Configure<sup>™</sup> Outdoor
- Dimension
- Americana<sup>™</sup>
- America
   Aspen
- Ranger<sup>®</sup>
   Plaza<sup>®</sup>

• Landmark Series®

• Glutton®

### **SMOKING MANAGEMENT**

Pages 36–39

- Smokers' Pole
- Groundskeeper<sup>®</sup> Receptacles
- Aladdin Smokers' Station®
- Metropolitan Smokers Station
- Smokers Station® Wall Mount
- Infinity<sup>™</sup> Smoking Management



## **CONFIGURE**<sup>™</sup>

Improve your recycling compliance with Configure containers, an adaptable recycling solution available in four sizes with five waste stream label options. Built with durable, corrosion-resistant steel, Configure containers are designed to stand the test of time and evolve with your facility's recycling needs.

-----

1961621

( Tak) anilities

Optional add-on signage billboard\* Five waste streams available to encourage recycling. (R RECYCLING CAREANIC TCO Magnetic connection keeps containers neatly arranged

> Easy-access front door and integrated plastic liner with handle and venting channels for ergonomic and quick waste removal.

and allows the station to be customized and to grow with each recycling program's needs.

WASTE STREAM	VOLUME	NO.	*OPTIONAL ADD-ON BILLBOARD SIGNAGE	COLOR	$L \times W \times H$ WITHOUT BILLBOARD	L × W × H BILLBOARD ONLY
	15 GAL	🔂 1961614	1961572	BLACK	$14.4" \times 19.5" \times 38.4"$	$13.9^{\scriptscriptstyle \rm H}\times1.7^{\scriptscriptstyle \rm H}\times8.4^{\scriptscriptstyle \rm H}$
	23 GAL	1961621	1961573	BLACK	19.2" × 19.5" × 38.4"	$18.7^{\scriptscriptstyle \rm H}\times1.7^{\scriptscriptstyle \rm H}\times8.4^{\scriptscriptstyle \rm H}$
LANDFILL	33 GAL	😒 1961628	1961574	BLACK	$24.0"\times19.5"\times38.4"$	$23.5"\times1.7"\times8.4"$
	45 GAL	1961507	1961575	BLACK	28.8" × 19.5" × 38.4"	$28.3"\times1.7"\times8.4"$
	15 GAL	🔂 1961615	1961588	BLUE	$14.4" \times 19.5" \times 38.4"$	$13.9"\times1.7"\times8.4"$
MIXED	23 GAL	😒 1961622	1961590	BLUE	19.2" × 19.5" × 38.4"	$18.7" \times 1.7" \times 8.4"$
RECYCLING	33 GAL	😒 1961629	1961592	BLUE	$24.0"\times19.5"\times38.4"$	$23.5"\times1.7"\times8.4"$
	45 GAL	1961508	1961594	BLUE	28.8" × 19.5" × 38.4"	$28.3"\times1.7"\times8.4"$
	15 GAL	1961616	1961589	BLUE	$14.4" \times 19.5" \times 38.4"$	$13.9"\times1.7"\times8.4"$
PAPER	23 GAL	1961623	1961591	BLUE	19.2" × 19.5" × 38.4"	$18.7" \times 1.7" \times 8.4"$
PAPEN	33 GAL	1961630	1961593	BLUE	$24.0"\times19.5"\times38.4"$	$23.5"\times1.7"\times8.4"$
	45 GAL	1961509	1961595	BLUE	$28.8" \times 19.5" \times 38.4"$	$28.3"\times1.7"\times8.4"$
	15 GAL	😒 1961620	1961580	GREEN	$14.4" \times 19.5" \times 38.4"$	$13.9^{\scriptscriptstyle \rm H}\times1.7^{\scriptscriptstyle \rm H}\times8.4^{\scriptscriptstyle \rm H}$
ORGANIC	23 GAL	😒 1961627	1961581	GREEN	19.2" × 19.5" × 38.4"	$18.7"\times1.7"\times8.4"$
WASTE	33 GAL	😒 1961506	1961582	GREEN	$24.0"\times19.5"\times38.4"$	$23.5"\times1.7"\times8.4"$
	45 GAL	1961683	1961583	GREEN	28.8" × 19.5" × 38.4"	$28.3"\times1.7"\times8.4"$
	15 GAL	1961596	1961596	YELLOW	14.4" × 19.5" × 38.4"	$13.9^{\circ} \times 1.7^{\circ} \times 8.4^{\circ}$
CANC	23 GAL	1961597	1961597	YELLOW	19.2" × 19.5" × 38.4"	$18.7^{\scriptscriptstyle \rm H}\times1.7^{\scriptscriptstyle \rm H}\times8.4^{\scriptscriptstyle \rm H}$
CANS	33 GAL	1961598	1961598	YELLOW	$24.0" \times 19.5" \times 38.4"$	$23.5"\times1.7"\times8.4"$
	45 GAL	1961599	1961599	YELLOW	28.8" × 19.5" × 38.4"	$28.3^{\scriptscriptstyle \rm H}\times1.7^{\scriptscriptstyle \rm H}\times8.4^{\scriptscriptstyle \rm H}$

Correction Top-selling item

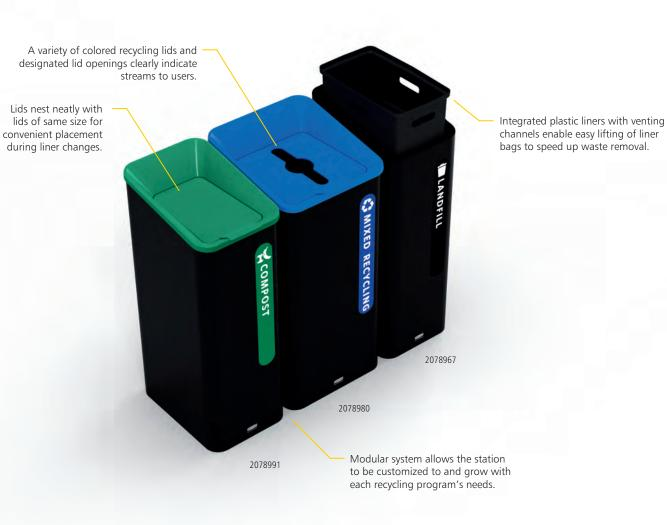
```
占
ADA COMPLIANT
```

Rubbermaid

### SUSTAIN

Improve recycling effectiveness with the Sustain recycling station, a decorative and adaptable recycling solution designed to meet any facility's needs. The modular system allows the station to be customized to and grow with each recycling program.





WASTE STREAM	VOLUME	NO.	DESCRIPTION	COLOR	$L \times W \times H$
LANDFILL	15 GAL	2078967	SUSTAIN 15G LANDFILL BLA	BLACK/CHARCOAL	
MIXED RECYCLING	15 GAL	2078994	SUSTAIN 15G MXD RECYCLE BLU	BLACK/BLUE	$16.5" \times 20.9" \times 39.4"$
COMPOST	15 GAL	2078991	SUSTAIN 15G COMPOST GRN	BLACK/GREEN	
LANDFILL	23 GAL	2078988	SUSTAIN 23G LANDFILL BLA	BLACK/CHARCOAL	
MIXED RECYCLING	23 GAL	2078980	SUSTAIN 23G MXD RECYCLE BLU	BLACK/BLUE	$20.5"\times20.9"\times39.4"$
COMPOST	23 GAL	2078992	SUSTAIN 23G COMPOST GRN	BLACK/GREEN	







Silhouettes containers feature a contemporary a design with sleek lines to seamlessly blend with modern indoor environments. High-quality materials and craftsmanship ensure containers will withstand the rigors of everyday use.

FGR18EPLSM



Lid is hinged and fastened to receptacle for easy waste removal.

Integrated rigid plastic liners help contain liquids.

Leg levelers provides stability on uneven surfaces.

STYLE	VOLUME	NO.	DESCRIPTION	COLOR	$L \times W \times H$	
		FGSH12SSPL	SILHOUETTE HALF ROUNDS	STAINLESS STEEL		
HALF ROUNDS	12 GAL	FGSH12EPTBK	SILHOUETTE HALF ROUNDS	TEXTURED BLACK	8.8" × 17.6" × 32.5"	
		SGSH12EPLSM	SILHOUETTE HALF ROUNDS	STARDUST SILVER METALLIC		
		FGSR14SSPL	SILHOUETTE SMALL RECTANGLE	STAINLESS STEEL		
SMALL RECTANGLE	13 GAL	FGSR14EPLTBK	SILHOUETTE SMALL RECTANGLE	TEXTURED BLACK	$19.4"\times9.7"\times30.3"$	
		FGSR14EPLSM	SILHOUETTE SMALL RECTANGLE	STARDUST SILVER METALLIC		
		FGSC14SSPL	SILHOUETTE SMALL OPEN TOP SQUARE	STAINLESS STEEL		
SMALL OPEN TOP SQUARE	16 GAL	FGSC14EPLTBK	SILHOUETTE SMALL OPEN TOP SQUARE	TEXTURED BLACK	$14.7" \times 14.7" \times 30.3"$	
		0	SGSC14EPLSM	SILHOUETTE SMALL OPEN TOP SQUARE	STARDUST SILVER METALLIC	
	20 GAL	20 GAL	FGSC18SSPL	SILHOUETTE MEDIUM OPEN TOP SQUARE	STAINLESS STEEL	
MEDIUM OPEN TOP SQUARE			FGSC18EPLTBK	SILHOUETTE MEDIUM OPEN TOP SQUARE	TEXTURED BLACK	$18.3"\times18.3"\times30.3"$
		GSC18EPLSM	SILHOUETTE MEDIUM OPEN TOP SQUARE	STARDUST SILVER METALLIC		
		SFGSR18SSPL	SILHOUETTE LARGE RECTANGLE	STAINLESS STEEL		
LARGE RECTANGLE	22.5 GAL	SFGSR18EPLTBK	SILHOUETTE LARGE RECTANGLE	TEXTURED BLACK	$24.0"\times12.0"\times30.3"$	
		SGSR18EPLSM	SILHOUETTE LARGE RECTANGLE	STARDUST SILVER METALLIC		
		FGSC22SSPL	SILHOUETTE LARGE OPEN TOP SQUARE	STAINLESS STEEL		
LARGE OPEN TOP SQUARE	40 GAL	FGSC22EPLTBK	SILHOUETTE LARGE OPEN TOP SQUARE	TEXTURED BLACK	21.7" × 21.7" × 30.3"	
		FGSC22EPLSM	SILHOUETTE LARGE OPEN TOP SQUARE	STARDUST SILVER METALLIC		







BLACK

STARDUST SILVER ADA COMPLIANT METALLIC

G



9

9

N. X. X. M.



### REFINE

Designed to fit seamlessly into any commercial space for a discreet look that enhances the overall environment. The commercial-grade material ensures the containers will withstand the rigors of everyday use.

Raddorman and



STYLE	VOLUME	NO.	DESCRIPTION	COLOR	$L \times W \times H$
SLIM	15 GAL	2147581	REFINE SLIM	STAINLESS STEEL	$18.2" \times 11.3" \times 25.6"$
	16 GAL	2147583	REFINE ROUND TOP	STAINLESS STEEL	15.9" × 15.9" × 26.3"
ROUND TOP	24 GAL	2147584	REFINE ROUND TOP	STAINLESS STEEL	17.7" × 17.7" × 29.6"
HALF ROUND	16 GAL	2147550	REFINE HALF ROUND	STAINLESS STEEL	18.2" × 12.4" × 29.5"
HALF KOUND	21 GAL	2147582	REFINE HALF ROUND	STAINLESS STEEL	19.7" × 13.7" × 29.5"
	-	-			
	-			1	

















## **ELEVATE**<sup>™</sup>

Elevate containers feature a classic, timeless design that seamlessly fits into any space for a discreet look that enhances the overall guest experience. Unique, three-sided design ships flat and easily assembles in minutes with minimal tools required.



WASTE STREAMS	VOLUME	NO.	DESCRIPTION	COLOR	$L \times W \times H$
		2136963	ELEVATE CONTAINER LANDFILL	PEARL DARK GRAY	25.1" × 12.8" × 31.5"
MIXED RECYCLING	23 GAL	2136962	ELEVATE CONTAINER MIXED RECYCLING	PEARL DARK GRAY	23.1 × 12.8 × 31.3



0


-----

i

PEARL DARK GRAY









VOLUI	ME	NO.	COLOR		L	×W×H	
	C	FGS3ETBKPL	BLACK				
25 G/		FGS3ETHBZPL	TEXTURED BRONZE		10.2" \	< 18.3" × 35.	0"
25 64		FGS3ETSMPLBK	STARDUST SILVER METALLIC		10.5	× 10.5 × 55.	0
		FGS3SSTSSPL	STAINLESS STEEL				
	C	FGS55ETBKPL	BLACK				
51 G/	AL	FGS55ETSMPLBK	STARDUST SILVER METALLIC		24.4" >	× 24.4" × 36.	3"
		FGS55SSTSSPL	STAINLESS STEEL				
FGS3ETBKPL Cop-selling		FGS3ETSMPLBK FG	S55ETBKPL FGS55SSTSSPL	BLACK TEXTURED BRONZE	STARDUST SILVER METALLIC	STAINLESS STEEL	Ada compliant



### **DEFENDERS**<sup>®</sup>

Defenders decorative refuse containers are an ideal waste receptacle for hospitals, doctor's offices and other healthcare facilities. The step-on foot pedal enables hands-free operation, while the smooth surfaces are easy to clean.

↑ Patient Rooms T

→ Lounge



oms

VOLUME	NO.	COLOR	$L \times W \times H$
	G FGST7EPLRD	RED GLOSS	
4 GAL	FGST7EPLWH	SKY WHITE GLOSS	13.0" × 14.2" × 17.7"
	FGST7SSPL	STAINLESS STEEL	
	GST12EPLRD	RED GLOSS	
6.5 GAL	GST12EPLWH	SKY WHITE GLOSS	13.0" × 14.2" × 23.7"
	😒 FGST12SSPL	STAINLESS STEEL	
	FGST24EPLRD	RED GLOSS	
13 GAL	GST24EPLWH	SKY WHITE GLOSS	15.6" × 16.5" × 30.6"
	GST24SSPL	STAINLESS STEEL	
	FGST40EPLRD	RED GLOSS	
25 GAL	FGST40EPLWH	SKY WHITE GLOSS	18.9" × 21.0" × 30.8"
	FGST40SSPL	STAINLESS STEEL	
S Top-selling item	RED SKY WHITE STAINLES: GLOSS GLOSS STEEL		



### **IMPRESSIONS**<sup>™</sup>

Hands-free waste collection with fingerprint-resistant stainless steel and quiet, controlled lid closure.

#### **FEATURES & BENEFITS**

- Durable, commercial-grade foot pedal is tested to 300,000 step-cycles.
- Internal hinge design prevents wall damage.
- Rigid plastic liner included.





1901993 END STEP

1901994 FRONT STEP

DESCRIPTION	VOLUME	NO.	COLOR	$L\times W\times H$
FRONT STEP	4 GAL	1901982	STAINLESS STEEL	15.6" × 11.9" × 15.7"
FRONT STEP		1901985	STAINLESS STEEL	
FRONT STEP WITH DUAL LINER	8 GAL	1901987	STAINLESS STEEL	16.8" × 12.8" × 21.9"
FRONT STEP	13 GAL	1901992	STAINLESS STEEL	
FRONT STEP WITH DUAL LINER		1901994	STAINLESS STEEL	18.1" × 13.7" × 28.7"
END STEP		1901993	STAINLESS STEEL	22.7" × 11.6" × 28.9"
FRONT STEP		1901999	STAINLESS STEEL	
FRONT STEP WITH DUAL LINER	24 GAL	1902001	STAINLESS STEEL	21.8" × 16.2" × 31.8"
END STEP		1902000	STAINLESS STEEL	27.2" × 13.1" × 32.8"

STAINLESS STEEL OSHA



### HALF ROUND

Sleek and functional design fits flush against walls to conserve space and reduce obstructions in high-traffic areas.

#### **FEATURES & BENEFITS**

- Bottom rim is designed to protect floors.
- Open Top design for easy waste disposal.
- Includes rigid plastic liner.



VOLUME	NO.	DESCRIPTION	COLOR	$L \times W \times H$	
	FGSO8SU20PLBK	ASH TOP	SOLID BLACK GLOSS	8.8" × 17.6" × 33.0"	
9 GAL	S FGSO8SSSPL	FLAT TOP	SOLID STAINLESS STEEL		
9 GAL	FGSO820PLBK	FLAT TOP	SOLID BLACK GLOSS	8.8" × 17.6" × 32.5"	
	FGSO820PLANT	FLAT TOP	SOLID ANTHRACITE METALLIC		
	S FGSH12EPLSM	OPEN TOP PERFORATED PANELS	PERFORATED STARDUST SILVER METALLIC		
	S FGSH12EPLTBK	OPEN TOP PERFORATED PANELS	PERFORATED TEXTURED BLACK	8.8" × 17.6" × 32.4"	
12 GAL	SFGSH12SSPL	OPEN TOP PERFORATED PANELS	PERFORATED STAINLESS STEEL		
	FGSO1220PLBK	OPEN TOP SOLID PANELS	SOLID BLACK GLOSS	8.8" × 17.6" × 32.5"	
	FGSO12SSSPL	OPEN TOP SOLID PANELS	SOLID STAINLESS STEEL		



TEXTURED BLACK

STAINLESS

STEEL



ANTHRACITE METALLIC









Attractive contemporary design with a curved lid that prevents objects from being placed on top of the can, keeping a neater overall appearance.

#### **FEATURES & BENEFITS**

- Base of receptacle is designed to protect floors.
- Large opening for easy waste disposal.
- Includes rigid plastic liner.





FGAOT15SAPL 15 GAL

SATIN

ALUMINUM

TEXTURED

BLACK

FGAOT30BKPL 30 GAL

E.

ADA COMPLIAN

VOLUME	NO.	DESCRIPTION	COLOR	$L \times W \times H$
30	FGAOT30SAPL	CROWNE OPEN TOP	SATIN ALUMINUM	20.0" × 20.0" × 31.1"
GAL	FGAOT30BKPL	CROWNE OPEN TOP	TEXTURED BLACK	20.0 × 20.0 × 51.1







Durable and corrosion-resistant containers that are designed to withstand everyday use.

### **FEATURES & BENEFITS**

- Exterior surfaces are polished for a smooth and blemish-free appearance.
- Designed to conceal and securely hold liner bags.



VOLUME	NO.	DESCRIPTION	COLOR	$L \times W \times H$	
21 GAL	FGAOT35SAPL <sup>1</sup>	OPEN TOP	SATIN ALUMINUM	18.0" × 18.0" × 32.0"	
35 GAL	FGAOT35SA <sup>2</sup>	OPEN TOP	SATIN ALUMINUM	18.0 × 18.0 × 32.0	
55 GAL	FGAOT62SAPL <sup>1</sup>	OPEN TOP	SATIN ALUMINUM	24.0" × 24.0" × 35.0"	



ADA COMPLIANT

<sup>1</sup> INCLUDES RIGID PLASTIC LINER | <sup>2</sup>NO LINER INCLUDED





### **ROUND TOPS**

Available with three unique lid styles, Round Tops have a sleek design that beautifully blends into any environment.

#### **FEATURES & BENEFITS**

- Bottom rim is designed to protect floors.
- Push doors and open tops with galvanized liners comply with the following.







FGR1536EPLBK PUSH DOOR

FGR1536EOTPLBK DOME TOP

FGR32EGLBK OPEN TOP

STYLE	VOLUME	NO.	COLOR	LINER	$L \times W \times H$
PUSH		FGR1536EGLBK*	BLACK GLOSS	GALV	15.0" × 15.0" × 35.8"
DOOR		FGR1536EPLBK	BLACK GLOSS	RESIN	15.0 × 15.0 × 35.8
DOME	15	FGR1536EOTGLBK*	BLACK GLOSS	GALV	15.0" × 15.0" × 33.8"
ТОР	GAL	SGR1536EOTPLBK	BLACK GLOSS	RESIN	15.0 × 15.0 × 55.0
OPEN		FGR32EGLBK	BLACK GLOSS	GALV	15.0" × 15.0" × 31.1"
ТОР		FGR32SSSGL*	STAINLESS STEEL	GALV	15.0 × 15.0 × 31.1
😧 Top-sellin	g item BLAG GLO		ADA COMPLIANT * FM		*CSFM





### **METALLIC SERIES**

With a compact shape, these containers are well suited to blend into any front-of-house space.

### **FEATURES & BENEFITS**

- Heavy-gauge steel provides lasting durability for years of reliable service.
- Protective vinyl trim is applied around the disposal opening.



VOLUME	NO.	DESCRIPTION	COLOR	$L \times W \times H$
12 GAL	FGSO16SSSGL	METALLIC FLAT TOP	STAINLESS	15.0" × 15.0" × 28.0"
15 GAL*	FGCC16SSSGL	METALLIC OPEN TOP	STEEL	15.0" × 15.0" × 27.9"
STAINLESS ST	EEL ADA COMPLIANT			





Simple, contemporary appearance with lasting durability.

### **FEATURES & BENEFITS**

- Designed with a curved top to prevent the placement of objects on the top edge.Includes leak-proof rigid plastic liner.



VOLUME	NO.	DESCRIPTION	COLOR	$L \times W \times H$
20 CAL	FGR2030EPLBK	ECLIPSE OPEN TOP	BLACK GLOSS	20.0" × 20.0" × 33.5"
30 GAL	FGR2030SSPL	ECLIPSE OPEN TOP	STAINLESS STEEL	20.0 × 20.0 × 33.5



BLACK

GLOSS

STAINLESS

STEEL



### MARSHAL CLASSIC<sup>®</sup>

Practical good looks combined with fire safety.

### **FEATURES & BENEFITS**

- Includes retainer hardware for securing can liners.
- Textured finish minimizes the appearance of surface scratches.



### CONTAINERS

	VOLUME	NO.	DESCRIPTION	COLOR	$L \times W \times H$
		FG816088BEIG	MARSHAL CONT	BEIGE	
	15 GAL	FG816088BLA	MARSHAL CONT	BLACK	15.3" × 15.3" × 36.5"
		FG816088BRN	MARSHAL CONT	BROWN	
		FG817088BEIG	MARSHAL CONT	BEIGE	
	25 GAL	FG817088BLA	MARSHAL CONT	BLACK	18.0" × 18.0" × 42.0"
		FG817088BRN	MARSHAL CONT	BROWN	
	BEIGE	BLACK BROWN	APPROVED ADA COMPLIANT		

### **OPTIONAL RIGID LINERS**

NO.	DESCRIPTION	diameter × H
FG355000GRAY	RIGID LINER FOR FG816088 CONTAINERS	12.0" DIA $ imes$ 27.2" H
FG355200GRAY	RIGID LINER FOR FG817088 CONTAINERS	14.5" DIA $\times$ 30.1" H



## **CONFIGURE™ OUTDOOR**

Improve your compliance with Configure Outdoor containers, an adaptable recycling solution with integrated rain hood to offer added protection against outdoor elements. Built with durable, corrosion-resistant steel, Configure containers are designed to evolve with your recycling needs.

> MIXED RECYCLING

> > 0

2118703

LANDFILL (D)

0

Arrange containers in a station or island, allowing for effortless adaptations to meet your facility's changing recycling needs. Rain hood prevents outdoor elements from entering the container. Door lock ensures contents of the container remain secure and the surrounding area stays clean. Three waste streams available to encourage recycling. LANDFILL 23 GAL Magnetic connection

33 GAL

keeps containers neatly arranged.

2

WASTE							
STREAM	VOLUME	NO.	DESCRIPTION	COLOR	$L \times W \times H$		
	15 GAL	2118719	CONFIGURE W/ RAIN HOOD 15 GAL LANDFILL	BLACK	$14.4" \times 18.5" \times 37.9"$		
LANDFILL	23 GAL	2118721	CONFIGURE W/ RAIN HOOD 23 GAL LANDFILL	BLACK	19.2" × 18.5" × 37.9"		
LANDFILL	33 GAL	2118710	CONFIGURE W/ RAIN HOOD 33 GAL LANDFILL	BLACK	$24.0"\times18.5"\times37.9"$		
	45 GAL	2118688	CONFIGURE W/ RAIN HOOD 45 GAL LANDFILL	BLACK	28.8" × 18.5" × 37.9"		
	15 GAL	2118684	CONFIGURE W/ RAIN HOOD 15 GAL MIXED RECYCLING	BLUE	14.4" × 18.5" × 37.9"		
MIXED	23 GAL	2118703	CONFIGURE W/ RAIN HOOD 23 GAL MIXED RECYCLING	BLUE	19.2" × 18.5" × 37.9"		
RECYCLING	33 GAL	2118713	CONFIGURE W/ RAIN HOOD 33 GAL MIXED RECYCLING	BLUE	$24.0"\times18.5"\times37.9"$		
	45 GAL	2118687	CONFIGURE W/ RAIN HOOD 45 GAL MIXED RECYCLING	BLUE	28.8" × 18.5" × 37.9"		
	15 GAL	2118712	CONFIGURE W/ RAIN HOOD 15 GAL COMPOST	GREEN	$14.4"\times18.5"\times37.9"$		
COMPOST	23 GAL	2118711	CONFIGURE W/ RAIN HOOD 23 GAL COMPOST	GREEN	19.2" × 18.5" × 37.9"		
CONIPOSI	33 GAL	2118690	CONFIGURE W/ RAIN HOOD 33 GAL COMPOST	GREEN	$24.0"\times18.5"\times37.9"$		
	45 GAL	2118717	CONFIGURE W/ RAIN HOOD 45 GAL COMPOST	GREEN	28.8" × 18.5" × 37.9"		



**Rubbermaid** 

29

OUTDOOR

### **ASPEN**

The Aspen container's stone panels help it naturally blend into any outdoor environment. The heavy-gauge steel construction is designed to withstand harsh weather conditions to provide years of reliable outdoor service.

### **FEATURES & BENEFITS**

- Durable powder coat finish withstands severe weather and UV rays.
- Adjustable leg levelers create stability on uneven surfaces.
- Hinged lid style for easy waste removal.





FGR36HT201PL HINGED TOP TRIM

VOLUME	NO.	DESCRIPTION	COLOR	$L \times W \times H$
38 GAL	FGR38HT201PL	HINGED TOP	TEXTURED BROWN TRIM WITH BROWN STONE PANELS	
48 GAL	FGR48HT201PL	HINGED TOP	TEXTURED BROWN TRIM WITH BROWN STONE PANELS	27.5" × 27.5" × 42.3"

### DIMENSION

Perforated steel panels with durable powder coat finish withstands severe weather and UV rays.

£

ADA COMPLIANT

#### **FEATURES & BENEFITS**

- Hinged lid style enables easy waste removal.
- Adjustable leg levelers create stability on uneven surfaces.






FGR18WU500PL ASH TOP WITH WEATHER SHIELD

TEXTURED BLACK FGR38HT500PL HINGED LID

VOLUME NO. DESCRIPTION COLOR  $L \times W \times H$ 24 GAL FGR18WU500PL ASH TOP W/ WEATHER URN  $17.5"\times17.5"\times32.2"$ BLACK W/ ANTHRACITE 29 GAL FGR36HT500PL DIMENSION HNGD TOP 21.0" × 21.0" × 42.0" METALLIC FGR38HT500PL 38 GAL DIMENSION HNGD TOP 26.0" × 26.0" × 43.5" PERFORATED PANELS DIMENSION HNGD TOP 48 GAL FGR48HT500PL 26.0" × 26.0" × 43.5"

TRIM



## AMERICANA™

Rugged steel construction with multiple layers of powder coating ensure years of trouble-free outdoor use.



<b>36 GAL</b> FGMT32PLBK RND 36G WIDESLAT BLACK 29.0" × 29.0" × 32.5"	VOLUME	NO.	DESCRIPTION	COLOR	$L\times W\times H$
	36 GAL	FGMT32PLBK	RND 36G WIDESLAT	BLACK	29.0" × 29.0" × 32.5"



### LANDMARK SERIES®

Landmark Series containers are the ideal solution for high-volume outdoor waste collection. Choose the frame style, size and color.

#### FRAMES

VOLUME	NO.	DESCRIPTION	COLOR	$L \times W \times H$
35 GAL	FG397001BLA	LANDMARK DOME TOP FRAME W/ ASH TRAY	BLACK	26 0" × 26 0" × 40 0"
35 GAL	FG397001SBLE	LANDMARK DOME TOP FRAME W/ ASH TRAY	SABLE	26.0 × 26.0 × 40.0
50 GAL	FG397501BLA	LANDMARK DOME TOP FRAME W/ ASH TRAY	BLACK	
50 GAL	FG397501SBLE	LANDMARK DOME TOP FRAME W/ ASH TRAY	SABLE	26.0" × 26.0" × 46.5"
35 GAL	FG397000BLA	LANDMARK DOME TOP FRAME	BLACK	26.0" × 26.0" × 40.0"
35 GAL	FG397000SBLE	LANDMARK DOME TOP FRAME	SABLE	26.0 × 26.0 × 40.0
50 GAL	FG397500BLA	LANDMARK DOME TOP FRAME	BLACK	26.0" × 26.0" × 46.5"
50 GAL	FG397500SBLE	LANDMARK DOME TOP FRAME	SABLE	20.0 × 20.0 × 40.5



#### PANELS (SOLD SEPARATELY)

NO.	DESCRIPTION	CAPACITY
FG400300ROCK	LANDMARK SERIES® RIVER ROCK PANELS	35 GAL
FG400400ROCK	LANDMARK SERIES® RIVER ROCK PANELS	50 GAL



RIVER ROCK





### LANDMARK SERIES®

### **STORE FRONT CONTAINER**

Combine style with functionality to help make gas islands and storefronts appealing and efficient for outdoor use

#### **FEATURES & BENEFITS**

- Window washing kit available to integrate waste management and window washing.
- Display custom advertising with panel frame models.
- Includes rigid plastic liner.

#### **CONTAINERS**

VOLUME	NO.	DESCRIPTION	COLOR	$L \times W \times H$
	FG9W0200BLA	DOME TOP WITH PANEL FRAME	BLACK	24.0" × 24.0" × 31.0"
35 GAL	FG9W0300BLA	DOME TOP WITH PANEL FRAME	BLACK	$24.0^{\shortparallel}\times24.0^{\shortparallel}\times43.0^{\shortparallel}$





FUNNEL TOP WITH PANEL FRAME

### **ACCESSORIES (SOLD SEPARATELY)**

NO.	DESCRIPTION	COLOR	$L \times W \times H$
FG9W0400BLA	WINDOW WASH KIT	BLACK	6.2" × 16.2" × 30.0"





Designed for high-traffic areas with two lid opening options.

#### **FEATURES & BENEFITS**

- Permanently attached lid built with durable hinges.
- Optional weighted base for added stability and security.
- Metal retainers keep can liners securely in place and eliminate knot tying

#### **CONTAINERS**

STYLE	VOLUME	NO.	COLOR	$L \times W \times H$
3 50050	35 GAL	FG843088BEIG <sup>1</sup>	BEIGE	
2 DOORS		FG843088BLA <sup>1</sup>	BLACK	21.5" × 21.5" × 41"
2 00000	- 45 GAL	FG917188BEIG <sup>1</sup>	BEIGE	
2 DOORS		FG917188BLA <sup>1</sup>	BLACK	
		FG917388BEIG	BEIGE	24.8" × 24.8" × 41.5"
4 OPENINGS		FG917388BLA	BLACK	
OPTIONAL WEIGHTED BASE	45-65 GAL	FG917700BLA	BLACK	24.5" × 24.5" × 6"

#### OPTIONAL WEIGHTED BASE 45-65 GAL FG917700BLA BLACK





Large capacity, indoor/outdoor container built to withstand harsh weather and handling.

#### **FEATURES & BENEFITS**

- Withstands extreme weather and handling.
- Hooded top available with and without doors.

VOLUME	NO.	DESCRIPTION	COLOR	$L \times W \times H$
	FG256V00BRN	HOODED TOP	BROWN	
	FG256V00RED	HOODED TOP	RED	26.6" × 23.0" × 13.0"
	FG256L00DBLUE	BOTTLES CANS HOODED TOP	BLUE	
	FG256B00BRN	56 GAL BASE	BROWN	25 5 4 4 22 7 4 4 4
56 GAL	FG256B00OWHT	56 GAL BASE	OFF WHITE	25.5" × 22.7" × 31.1"
	FG256K00GRAY	GLUTTON LINER	GRAY	23.2" × 20.2" × 29.0"

ADA COMPLIA



FG256V00BRN / FG256V00BRN

FG256V00RED



#### FG395800BEIG LINER FOR 45 GAL CONTAINERS FG395900GRAY

FG395800GRAY

NO.



LINER FOR 45 GAL CONTAINERS

 $L\times W\times H$ 

 $19.5"\times19.5"\times27.6"$ 



**OPTIONAL RIGID LINERS** 

DESCRIPTION

FG256B000WHT / BROWN





Classic outdoor resin container with side opening door for "no lift" waste removal.

#### **FEATURES & BENEFITS**

- Side-open doors reduce lifting and back strain
- Spring-loaded doors conceals contents, traps odors, and prevents pest intrusion
- Features a tray top for stacking 15" x 20" trays

STYLE	VOLUME	NO.	COLOR	$L \times W \times H$	
	35 GAL	FG9P9000BLA	BLACK	$21.4" \times 20.3" \times 41.1"$	
PLAZA CONTAINER	50 GAL	FG396400BEIG	BEIGE		
PLAZA CONTAINER	50 GAL	FG396400BLA	BLACK	24.7" × 25.2" × 42.1"	
	50 GAL	FG396400DGRN	DARK GREEN		
PLAZA CONTAINER W/ ASH TOP	35 GAL	FG9P9100BLA	BLACK	21.4" × 20.3" × 41.1"	
PLAZA CONTAINER W/ TRAY TOP	50 GAL	FG396300BEIG	BEIGE	24.7" × 25.2" × 43.0"	
PLAZA CONTAINER W/ TRAY TOP	50 GAL	FG396300BLA	BLACK	24.7 × 25.2 × 43.0	
PLAZA RECYCLING CONTAINER	50 GAL	FG396873BLUE	BLUE	24.7" × 25.2" × 42.1"	



PLAZA CONTAINER



PLAZA CONTAINER

WITH ASH TOP



PLAZA CONTAINER

WITH TRAY TOP



FG396873BLUE

PLAZA RECYCLING

CONTAINER





### **SMOKERS' POLE**

Simple, space-saving solution for controlling smokers' waste.

NO.	DESCRIPTION	COLOR	W×H
FGR1BK	SMOKERS' POLE	BLACK GLOSS	
FGR1SM	SMOKERS' POLE	STARDUST SILVER METALLIC	4.0" DIA × 12.9" × 42.3"
-			I



### **GROUNDSKEEPER RECEPTACLES**

Classic, all-weather solution holds large quantities of cigarette waste.

NO.	DESCRIPTION	COLOR	$L \times W \times H$
FG257088BEIG	GROUNDSKEEPER	BEIGE	12 2" × 12 2" × 39 4"
FG257088BLA	GROUNDSKEEPER	BLACK	12.2 × 12.2 × 59.4
FG9W3000BLA	GROUNDSKEEPER TUSCAN STYLE	BLACK	13.0" × 13.0" × 38.3"
FG9W3000SSTON	GROUNDSKEEPER TUSCAN STYLE	SANDSTONE	13.0" × 13.0" × 38.3"



FG257088BEIG FG257088BLA



**ALADDIN SMOKERS' STATION** 

Weather-resistant, fire-safe steel construction quickly extinguishes cigarettes.

NO.	DESCRIPTION	COLOR	$L \times W \times H$
FGR1639EHBZ	ALADDIN SMOKERS' STATION	HAMMERTONE BRONZE	
FGR1639EHGR	ALADDIN SMOKERS' STATION	HAMMERTONE CHARCOAL	15.8" × 15.8" × 37.8"





FGR1639EHBZ FGR1639EHBR




### **METROPOLITAN SMOKERS' STATION**

All-metal, high-capacity smokers' station.

NO.		DESCRIPTION	COLOR	$L \times W \times H$		-
FGR9340	OBK	METROPOLITAN SMOKERS' STATION	BLACK		ă.	
FGR9340	0SM	METROPOLITAN SMOKERS' STATION	STARDUST SILVER METALLIC	16.0" × 16.0" × 42.8"		
		APPROVED				-
BLACK	STARDU SILVER METALL				FGR93400BK	FGR93400SM

### **SMOKERS STATION® WALL MOUNT**

Mount directly to a wall or utilize the in-ground poles to effectively extinguish and collect cigarettes.



BLACK

### **INFINITY<sup>™</sup> SMOKING MANAGEMENT**

Sophisticated styling and all-metal construction for attractive and efficient smoking litter management.

NO.	DESCRIPTION	COLOR	$W \times H$	_
FG9W3100SSBLA	BASE-MOUNT SMOKING RECEPTACLE	STAINLESS STEEL/BLACK TOP	15.5" × 39.6"	
FG9W3200SSBLA	WALL-MOUNT SMOKING RECEPTACLE	STAINLESS STEEL/BLACK TOP	11.6" × 18.0"	
FG9W3300AGBRNZ	TRADITIONAL SMOKING RECEPTACLE	AGED BRONZE	13.0" × 39.0"	_
FG9W3300ATPWTR	TRADITIONAL SMOKING RECEPTACLE	ANTIQUE PEWTER	13.0" × 39.0"	
FG9W3300BLA	TRADITIONAL SMOKING RECEPTACLE	BLACK	13.0" × 39.0"	
FG9W3400AGBRNZ	ULTRA-HIGH-CAPACITY SMOKING RECEPTACLE	AGED BRONZE	15.5" × 41.5"	
FG9W3400BLA	ULTRA-HIGH-CAPACITY SMOKING RECEPTACLE	BLACK	15.5" × 41.5"	FG9

CSFM

FM

APPROVED



FG9W3200SSBLA FG9W3300BLA FG9W3400AGBRNZ

ANTIQUE

PEWTER

BLACK



## **STANDARD & CUSTOM WASTE STREAM LABELS**

Improving recycling effectiveness has a positive environmental impact and help facilities achieve sustainability initiatives and comply with legislation. Choose from a variety of expert-designed waste stream labels or partner with customization specialists to easily design your own labels to fit your facility's recycling, branding, or other custom needs. All standard and custom waste stream labels are fulfilled by **SpecialMade Goods & Services**<sup>®</sup>. To get started visit specialmade.com/customlabels.



To get started, visit specialmade.com/customlabels



### INTUITIVE WASTE STREAM LABELS

Choose from a variety of expert-designed waste stream labels in a variety of shapes, sizes, and waste streams, or create your own.

### **CUSTOM GRAPHICS**

Partner with a customization specialist to design custom labels to fit your facility needs.

### **PERFECT FIT LABELS**

Leverage tailored label dielines in several shapes and sizes, designed for a perfect fit with RCP containers.

### **DEDICATED CUSTOMIZATION PARTNER**

SpecialMade<sup>®</sup> will manage the ordering process, from design to production, for seamless execution. Learn more at specialmade.com/customlabels.



## **TOP-SELLING ITEMS REFERENCE GUIDE**

The following items are best sellers within the Decorative Refuse category:

### **CONTAINERS**

PRODUCT LINE	NO.	DESCRIPTION	<b>REFERENCE PAGE</b> #	
	1961614	15 GAL CONFIGURE LANDFILL		
	1961615	15 GAL CONFIGURE MIXED RECYCLING		
CONFIGURE™	1961620	15 GAL CONFIGURE COMPOST		
	1961621	23 GAL CONFIGURE LANDFILL		
1 1 1 1	1961622	23 GAL CONFIGURE MIXED RECYCLING	6	
	1961627	23 GAL CONFIGURE COMPOST		
	1961628	33 GAL CONFIGURE LANDFILL		
	1961629	33 GAL CONFIGURE MIXED RECYCLING		
	1961506	33 GAL CONFIGURE COMPOST		
SILHOUETTES	FGSC14EPLSM	16 GAL SILHOUETTE SMALL OPEN TOP SQUARE		
	FGSC18EPLSM	20 GAL SILHOUETTE MEDIUM OPEN TOP SQUARE		
	FGSR18EPLTBK	22.5 GAL SILHOUETTE LARGE RECTANGLE	10	
	FGSR18SSPL	22.5 GAL SILHOUETTE LARGE RECTANGLE		
÷	FGSR18EPLSM	22.5 GAL SILHOUETTE LARGE RECTANGLE		
	FGS3ETBKPL	25 GAL CLASSICS BLACK	16	
	FGS3ETSMPLBK	25 GAL CLASSICS STARDUST SILVER METALLIC		
Ļ	FGS55ETBKPL	51 GAL CLASSICS BLACK		
DEFENDERS®	FGST7EPLRD	4 GAL DEFENDERS RED GLOSS		
	FGST12SSPL	6.5 GAL DEFENDERS STAINLESS STEEL		
	FGST12EPLWH	6.5 GAL DEFENDERS SKY WHITE GLOSS	18	
	FGST12EPLRD	6.5 GAL DEFENDERS RED GLOSS	10	
	FGST24SSPL	13 GAL DEFENDERS STAINLESS STEEL		
	FGST24EPLWH	13 GAL DEFENDERS SKY WHITE GLOSS		
HALF ROUNDS	FGSO8SSSPL	9 GAL HALF ROUND FLAT TOP		
	FGSO12SSSPL	12 GAL HALF ROUND OPEN TOP SOLID PANELS		
	FGSH12EPLSM	12 GAL HALF ROUND OPEN TOP PERFORATED PANELS	21	
-	FGSH12EPLTBK	12 GAL HALF ROUND OPEN TOP PERFORATED PANELS		
ROUND TOPS	FGR1536EOTPLBK	15 GAL ROUND TOPS DOME TOP	24	





©2021 Rubbermaid Commercial Products LLC | 8900 Northpointe Executive Park Drive, Huntersville, NC 28078 To see RCP's complete range of solutions, visit our online catalog at **RubbermaidCommercial.com**