

4184 E. Conant St. Long Beach, CA 90808 Tel. 310-900-1000 Fax. 310-900-1077 www.turboairinc.com

Project :		
Model #:		
Item #:	Qty:	
Available W/H :		
Approval :		

Soild Door Refrigerator

Reach-In Top Mount Premiere Spec Series

Model: PRO-26R

___ FEATURES & BENEFITS =__

Digital temperature control system

Provides precise and constant temperature. This level of precision allows food products to remain fresh over an extended period of time.

High-tech monitor

The unit will beep if the door has been opened for more than 30 seconds. The monitor digitally displays the present temperature and current status of the refrigerator. You can easily change the temperature by adjusting the thermostat.

All stainless steel cabinet construction

The Turbo Air Premiere Spec model boasts all stainless steel interior and exterior (galvanized steel top, bottom and back). It guarantees the utmost in cleanliness and long product life. Unlike other companies' products, the sharp corners and edges have been rounded to reduce the risk of injury. The Premiere Spec model can add a touch of style to the most refined setting.

Sturdy, clean stainless steel shelving

Shelves are the most important part of cleanliness as they come in direct contact with food. After a while, PVC coated wire shelves may peel, rust and lead to unsanitary conditions. Only the Turbo Air Premiere Spec series uniquely provides stainless steel shelving.

Hot gas condensate system

Through Turbo Air's creative innovation, the condensate system surfaces have been specially treated to resist corrosion. This not only increases efficiency without the risk of refrigerant leakage from corrosion, but thoroughly prevents the overflow of condensate water.

Cold air distribution system

Provides uniformly maintained temperature within the food zone.

LED interior lighting system

Brighter and longer lasting LED lights provide attractive, enhanced illumination compared to fluorescents. It saves energy by producing less heat, while maximizing the visibility.

Turbo Cooling feature for faster chilling

The Turbo Cooling function, located on the control panel, allows the compressor to run continuously for up to two hours. When this function is activated, the temperature inside the cabinet quickly decreases and cools drinks, food, and other products much faster. An ideal time to use the Turbo Cooling function is when the unit is stocked with new products.

■ Door pressure release device

Pressure relief doors are designed to eliminates vacuum pressure and allows easy, instant door opening.

Efficient refrigeration system

Premiere Spec's solid door refrigerators are designed with oversized and balanced (CFC Free R-134A) refrigeration systems. These include efficient evaporators and condensers for faster cooling and greater efficiency.

Automatic evaporator fan motor delays

When the door is opened the evaporator fan will stop, preventing the circulation of hot and moist air from escaping into the refrigerator. This increases energy efficiency and lengthens the life of the compressor.

3 YEAR PARTS & LABOR WARRANTY



Refrigerator holds 33°F ~ 38°F for the best in food preservation













Model	Swing Door	CU./FT.	#of Shelves	НР	AMPS	Crated Weight (lbs.)	L x D*x H † (inches)
PRO-26R	1	25	3	1/3	5.2	356	283/4 x 337/8 x 78

(unit: inch)

Solid Door Refrigerator

Model: PRO-26R

ELECTRICAL DATA				
Voltage	115/60/1			
Plug Type	① NEMA 5-15P			
Full Load Amperes	5.2			
Compressor HP	1/3			
Feed Wires with Ground	3			
Cord Length ft.	9			
Refrigerant	R-134A			
DIMENSIONAL DATA				
# of Doors	1			
# of Racks Accepted	1			
Net Capacity cu. ft.	25			
Ext. Length Overall in.	283/4 (730mm)			
Ext. Depth Overall in.*	337/8 (860mm)			
Ext. Height Overall in.†	78 (1981mm)			
Int. Length Overall in.	24 _{3/4} (630mm)			
Int. Depth Overall in.	291/2 (750mm)			
Int. Height Overall in.	58 _{3/4} (1493mm)			
NetWeight lbs.	315			
Gross Weight lbs.	356			
# of Shelves	3			
Shelf Size (LxD) in.	233/4 x 251/4			

Design and specifications subject to change without notice.

Actual shipping weight may differ due to extra packing materials for product protection.

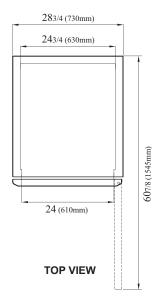
3 Year Parts and Labor Warranty **WARRANTY: Additional 2 Year Warranty on Compressor**

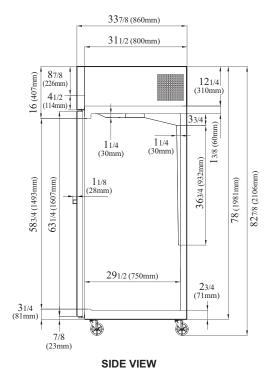
- Door locks standard
- Self-contained system
- Standard 4" swivel casters with locks on the front set
- Easy replaceable one piece magnetic door gaskets
- Solid and sturdy grille design
- High-density polyurethane insulation
- Legs available for all models (optional)
- Full and half pan racks available (optional)

■ OPTIONAL ACCESSORIES:

- □ 5" Diameter swivel casters
- ☐ 6" Standard legs
- ☐ Additional stainless steel shelves
- ☐ Additional PE coated wire shelves
- ☐ Half door bun tray racks. Each holds up to seven 18"Lx26"D sheet pans (sold separately)
- ☐ Full door bun tray racks. Each holds up to fifteen 18"Lx26"D sheet pans (sold separately)

PLAN VIEW





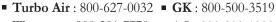




















Ver.201501





^{*} Depth does not include 1-1/8" for door handles. † Height does not include 4-7/8" caster height.