

## **WWCM180**

### Heavy-Duty Single Waffle Cone Maker







#### ELECTRICAL

Voltage: 120

Frequency: 60Hz

Watts: 1200

Amps: 10

Plug Type: NEMA 5-15P

Cord Length: 3 feet



#### **MAIN FEATURES**

- Up to 60 waffle cones per hour
- Heavy-duty die-cast housing
- Triple-coated nonstick plates allow easy removal of waffle cones and quick cleanup
- Audible beep signals when unit is ready and when waffle is cooked
- Power ON and Ready-to-Bake LED indicators
- Limited One-Year Warranty

#### **SALES FEATURES**

Ice cream just tastes better in a freshly baked waffle cone. You can make over 60 per hour with the Waring<sup>®</sup> Single Waffle Cone Maker. It's perfect for ice cream parlors, cafes and concession stands. The heavy-duty die-cast housing ensures durability, along with a rotary feature for perfectly baked cones. Includes a rolling and forming tool.

G O D in @waringcommercial

©2020 Waring Commercial 314 Ella T. Grasso Avenue, Torrington, CT 06790 Tel. 800-492-7464 • Fax 860-496-9008

waringcommercialproducts.com



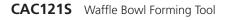
# Heavy-Duty Single Waffle Cone Maker WWCM180

#### **PARTS & ACCESSORIES**



CAC121 Rolling and Forming Tool

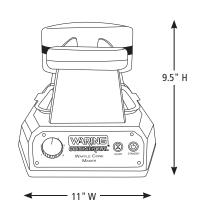


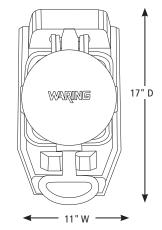


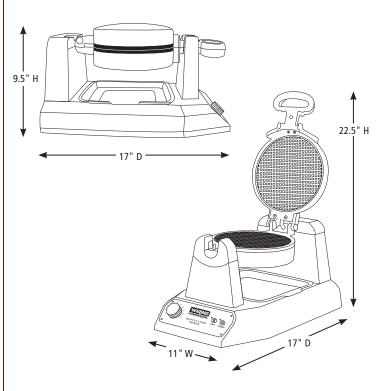


CAC122 Small Rolling and Forming Tool

#### DIMENSIONS







Out of Box Weight: 17 lb.

ORDERING INFORMATION	#STD. PKG.	GIFTBOX WEIGHT	CUBIC Feet	BOX DIMENSIONS D X W X H	UPC	CASE PKG.	MC Weight	MC DIMENSIONS D X W X H	MBC
WWCM180– Heavy-Duty Single Waffle Cone Maker	1	17	1.691	18" x 12.5" x 10.5"	040072019937	1	18.25	18.5" x 13.25" x 11.5"	1004007219934



©2020 Waring Commercial 314 Ella T. Grasso Avenue, Torrington, CT 06790 Tel. 800-492-7464 • Fax 860-496-9008

waringcommercialproducts.com

20WC070320 / REV 03/20