

Wall Mount Hand Sinks



/lodel:		

Project: _____

Quantity:

Model HS-9



Model HS-4

Model HS-2



Model HS-5





Model HS-6



Model HS-8

Model HS-7



Model HS-10



Fabrication: One piece 304

One piece 304 series stainless steel All seams tig welded and polished

Bowl:

Deep drawn with stamped rim to prevent spillage

• Wall Mounting Bracket:

Offset design for added strength

• Electronic Faucet:

- Solid Brass Heavy Duty Faucet.
- Operates on 6V battery with a 1-3 year battery life based on usage
- · Built-in low battery indicator light
- Infrared sensor in front turns water on and off
- Sealed waterproof construction
- 30 second time out and 2 second closing delay

• Drain:

Stainless Steel

• Drain with Overflow:

Stainless Steel with plastic overflow tube and inlet

• Plumbing:

¹/₂" IPS hot and cold water 1 ¹/₂" IPS drain outlet

• Low Lead Compliance:

Low Lead Compliant faucet options are available to meet California AB-1953 and Vermont S152 standards

Model HS-20



Approved By: __







Metal Corporation

100 Haul Road, Wayne, New Jersey 07470 www.krowne.com sales@krowne.com

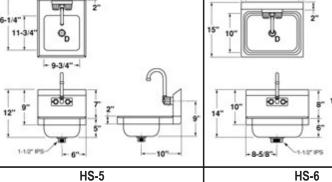
Due to our commitment to continued product improvement, specifications are subject to change without notice.

Phone: 800-631-0442 Fax: 973-872-1129

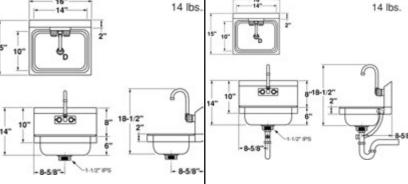


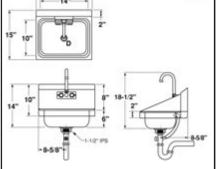
Wall Mount Hand Sinks

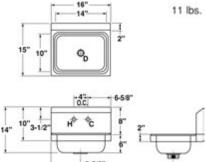


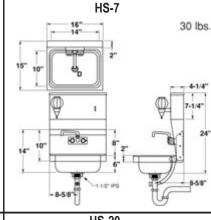


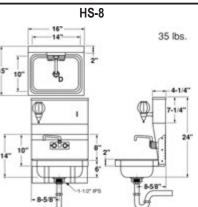
15 lbs.

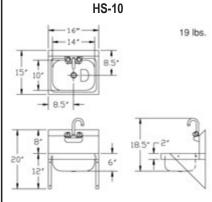


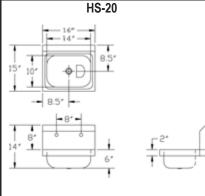












Options: check box(es) for required option(s)

- ☐ H-100 Chrome Plated 1 ¹/₂" IPS P-Trap
 ☐ H-101 Deck Mount Soap Dispenser
- ☐ H-103 Wrist Handle Kit
- ☐ H-104 Wall Mount Soap Dispenser
- ☐ H-105 Wall Mount Towel Dispenser
- ☐ H-106 One Side Splash
- ☐ H-107 Two Side Splashes
- ☐ H-108 Stainless Steel Skirt

- ☐ H-110 Side Support Brackets
- ☐ H-111 Soap & Towel Dispenser
- ☐ H-102 **Upgrade** Low Lead Wrist Handle Faucet
- ☐ H-109 **Upgrade** Royal Low Lead Faucet
- ☐ H-200 **Upgrade** Commerical Low Lead Faucet







Plumbing Requirements:

- Install 36" Working Height
- 1/2" Faucet Supply 12" from Floor
- 1 ¹/₂" Drain Line 23 ¹/₄" from Floor

Approved By: ____



100 Haul Road, Wayne, New Jersey 07470 www.krowne.com sales@krowne.com

Due to our commitment to continued product improvement, specifications are subject to change without notice.

Phone: 800-631-0442 Fax: 973-872-1129