

"MS4-SSK" Heavy Duty Machine Stands

w/ 14 Gauge Stainless Steel Work Top w/ Stainless Steel Base





14 GAUGE TOP w/ STAINLESS STEEL BASE

24"WIDE	Qty	30"WIDE	Qty
MS4 2424SSK		MS4-3030SSK	
MS4-2430SSK		MS4-3036SSK	

FEATURES:

- * 14 Gauge Stainless Steel Top
 Type 300 stainless steel with # 4 polish, satin finish
- * Reinforced with 1"x 2" channel running entire length of table
- * Stainless Steel Legs and Shelve
- * Shelve adjustable to desired height
- * Adjustable bullet feet
- * Shipped knocked-down, easy to assemble
- * All models are approved by the National Sanitation Foundation and

CONSTRUCTION:

Top: Stainless Steel Tops are TIG welded, Exposed welds are

polished to match adjacent surface.

Base: Stainless Steel frame is MIG welded

MATERIAL:

Top: 14 gauge Stainless Steel

Type 300 stainless steel with # 4 polish, satin finish

Shelve: 18 gauge Stainless Steel

Gussets: Stainless Steel

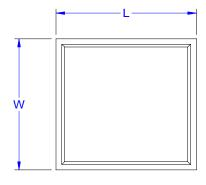
Feet: 1" adjustable Stainless Steel bullet feet

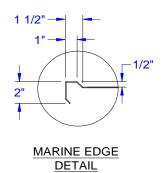
John Boos & Co

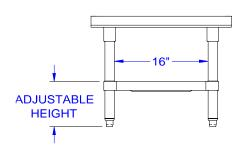
315 South First Street - Effingham, IL 62401 Phone: 217-347-7701 - Fax: 217-347-7705

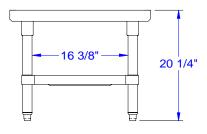
Email: sales@johnboos.com - Web-site: www. johnboos.com

DETAILED SPECIFICATIONS









All units ship unassembled for reduced shipping cost.

All dimensions are typical.

Tolerance +/- .500".

14 GAUGE TOP & BRACING

L	24" WIDE	WT.	30" WIDE	WT.
24	MS4-2424SSK	34	MS4-3030SSK	43
30	MS4-2430SSK	38	MS4-3036SSK	52

John Boos & Co

315 South First - Effingham, IL 62401 Phone: 217-347-7701 - Fax: 217-347-7705 Email: sales@johnboos.com - Web-site: www.johnboos.com

