

"E1S8-2DB" "E" Series Sinks

One Compartment Sinks w/ 2 Drainboard w/ Galvanized Base & Bracing





STANDARD: 18 ga. 300 S/S welded Bowls 18 ga. 300 S/S sides and Splash 10" Back Splash

12" DEEP	
18 Gauge	Qty
E1S8-1620-12T18	
E1S8-18-12T18	

FEATURES:

- * Standard 18 Gauge Type 300 stainless steel with # 3 polish, satin finish
- * 12" & 14" Deep Bowls
- * All Corners, both vertical and horizontal, coved at 3/4" radius
- * Bottoms of bowls formed for drainage to 3-1/2" diameter die stamped opening
- * Full length 10" High Boxed Backsplash, with 2" return to wall at 45 degree and 1" tile edge
- * 1" Faucet Holes in Backsplash
- * All outside corners of assembly are Bullnosed to provide safe, clean and polished edge
- * Standard galvanizes legs 1-5/8" diameter
- * Legs located directly under sink bowls, providing increased stability and maximum weight support

Bowl Sizes:

16" X 20" 18" X 18"

14" DEEP	
18 Gauge	Qty

18 Gauge Qty E1S8-1824-14T24 E1S8-24-14T24

Bowl Sizes:

18" X 24"

24" X 24"

CONSTRUCTION:

Top: Stainless Steel Sinks are TIG welded, Exposed welds

are polished to match adjacent surface.

Bases: Galvanized Base

MATERIAL:

Bowls & 18 gauge stainless Steel

Top: Type 300 stainless steel with # 3 polish, satin finish

Legs: 1 5/8" Round O.D., galvanzied steel

Gussets: Galvanized

Feet: 1" adjustable plastic bullet feet

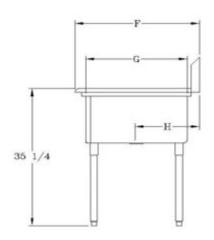
John Boos & Co

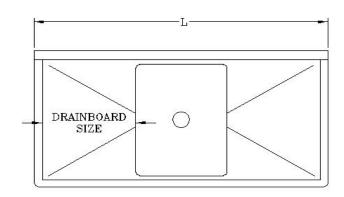
315 South First Street - Effingham, IL 62401 Phone: 217-347-7701 - Fax: 217-347-7705

Email: sales@johnboos.com - Web-site: www. johnboos.com

DETAILED SPECIFICATIONS

BOWLS	F	G	Н
16 X 20	25-1/2"	20"	12-15/16"
18 X 18	23-1/2"	18"	11-15/16"
18 X 24	29-1/2"	24"	14-15/16"
24 X 24	29-1/2"	24"	14-15/16"



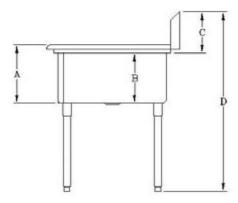


Α	14-1/4"
В	12"
С	10"
D	43-3/4"

STANDARD 12" DEEP				
MODEL	BOWL SIZE	DIMENSIONS	DB	WT.
E1S8-1620-12T18	16 X 20 X 12	52" X 25-1/2"	18"	144
E1S8-18-12T18	18 X 18 X 12	54" X 23-1/2"	18"	144

Α	16-1/4"
В	14"
С	10"
D	43-3/4"

STANDARD 14" DEEP				
MODEL	BOWL SIZE	DIMENSIONS	DB	WT.
E1S8-1824-14T24	18 X 24 X 14	66" X 29-1/2"	24"	187
E1S8-24-14T24	24 X 24 X 14	72" X 29-1/2"	24"	222



All dimensions are typical.

Tolerance +/- .500".

All units ship unassembled for reduced shipping cost.

John Boos & Co

315 South First - Effingham, IL 62401 Phone: 217-347-7701 - Fax: 217-347-7705 Email: sales@johnboos.com - Web-site: www.johnboos.com



January 2009

John Boos is constantly engaged in a program of improving products and therefore reserves the right to change specification without prior notice