SIDE MOUNT UNDERCOUNTER DUAL TEMPS

Side Mounted Condensing Unit

ET - Series • ETRF2 • ETRF3







Cabinet Construction

Heavy duty stainless steel interior and exterior, with galvanized steel finished bottom and back wall of exterior. High quality 16 gauge stainless steel worktop, ABS evaporator drain cover. 2.5" thick high density foamed-in-place polyurethane insulation. Four 4" diameter casters (front casters with brakes). Door heater installed around inside cabinet frame to prevent moisture build-up.

Refrigeration System

- · Side mounted condensing unit for extra interior space compared to back mounted units
- Oversized condenser and evaporator coils quickly achieve and maintain desired temperature
- · Forced-air cooling with multiple evaporator fan motors provide balanced airflow throughout cabinet to ensure faster temperature drop
- Removable side panel and slide-out condensing unit for convenient repair and maintenance
- · Removable condenser coil air filter for easy cleaning
- · Environmentally friendly CFC free R-404A refrigerant
- Air defrost, time-initiated and terminated for refrigerator compartment, and adjustable, time initiated 350 watt defrost heater, both time and temperature terminated for fail-safe operation for freezer compartment
- · Copper tube and aluminum fin evaporator with anti-corrosive coating
- · Energy efficient condensate drain pan assembly heated by high side copper tube
- · Pressure relief ports for rapid re-entry
- · Pre-wired and ready to plug, 115V/60Hz/1Ph, NEMA 5-15P

Lighting

· Shielded incandescent interior lighting

Doors

- · Heavy duty stainless steel interior and exterior
- · 2.5" thick high density foamed-in-place polyurethane insulation
- · Rounded corners for a comfortable and hazard-free work space
- · Heavy duty adjustable torsion spring self-closing door system
- · One piece snap-in magnetic door gaskets for easy replacement
- · Heavy duty recessed door handles for a flat surface
- Door locks

Shelving

- · Two epoxy coated wire shelves per section
- · Stainless steel pilasters and shelf clips

Temperature Control

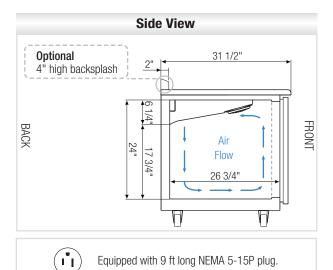
- · Factory preset temperature, 35°F for refrigerators and -4°F for freezers
- · Temperature setting range from 33°F to 54°F for refrigerators and -10°F to 54°F for freezers
- · Easy to read digital temperature display
- · Easy to program push-button temperature control
- Microchip digital control and monitoring system with a variety of functions to monitor and maintain optimum temperature

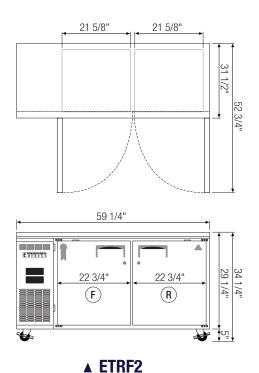
Options

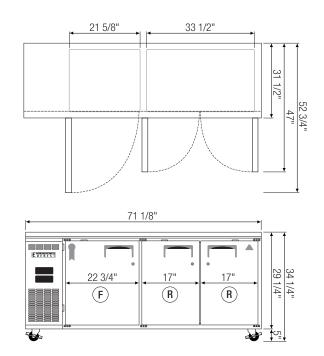
- \cdot 4" high stainless steel backsplash for worktop use
- · 2 1/2" diameter casters (3 1/2" overall height)



Dimensions







Model	Ref/ Frz/ Dual	# of Doors	Capacity (Cu.Ft.)	НР	Refrigerant	# of Shelves	BTU/HR [†]	Power (V-Hz-Ph)	Amps	Crated Weight (LBS)	Exterior Dimensions (Inches)			Interior Dimensions (Inches)		
											L	D	H *	L	D	Н
ETRF2	Dual	2	9 (R) 9 (F)	1/2	R-404A	4	3,435	115-60-1	7.54	316	59 1/4	31 1/2	29 1/4	21 5/8 (F) 21 5/8 (R)		24 24
ETRF3	Dual	3	14 (R) 9 (F)	1/2	R-404A	6	3,435	115-60-1	7.77	356	71 1/8	31 1/2	29 1/4	21 5/8 (F) 33 1/2 (R)		24 24

 \divideontimes : Height does not include 5" for casters.

† : Based on evaporating temperature of 14°F (-10°C) & condensing temperature of 131°F (55°C).

 $\begin{array}{ccc} (R) = Refrigerator & I & (F) = Freezer \\ Dual = Ref \& Frz \ Combo \end{array}$



▲ ETRF3







