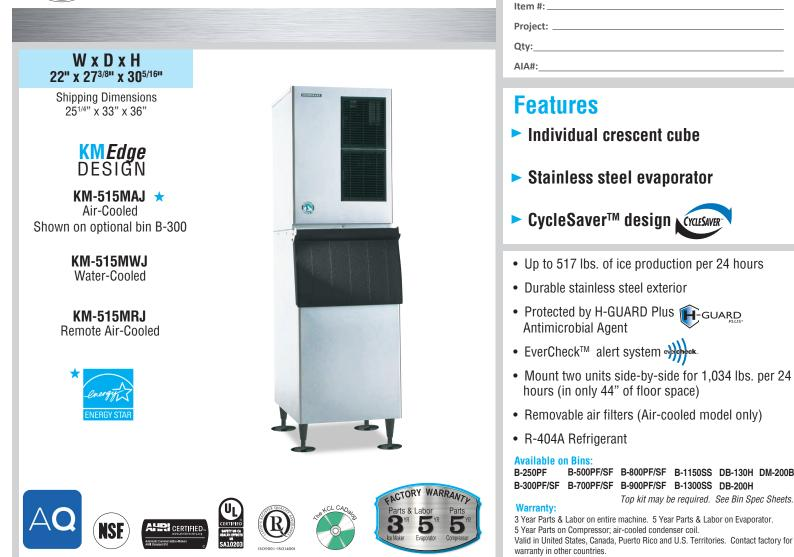


KM-515M_J

SLIM-LINE MODULAR CRESCENT CUBER





			ICE PRODUCTION		WATER USAGE		ELECTRICAL*							
с	ondenser	Model		ter Temp 24 hours 90°/ 70°F	Potable Gal. per 100 lbs. 90°/ 70°F	Condenser Gal. per 100 lbs. 90°/ 70°F		Max. Fuse Sz or HACR Circuit Bkr	Amperage	Voltage	Circuit Wires (including ground)	Heat Rejection BTU/hr.	Refrigerant Charge Amount	Net / Ship Weight (Ibs.)
I	Air	KM-515MAJ	517	450	16.0	N/A	5.3	20A	10.8A	115V/60/1	3	7,000	1 lb. 7.6 oz.	155 / 179
	Water	KM-515MWJ	495	457	15.6	80	4.5	20A	9.1A	115V/60/1	3	8,100	15.2 oz.	151 / 175
	Remote	KM-515MRJ	504	454	20.5	N/A	5.1	20A	12.8A	115V/60/1	3	7,600	4 Ib. 4.8 oz. (with condenser)	142 / 166

45 - 100°F

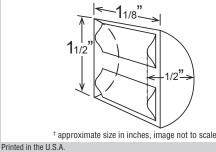
45 - 90°F

104-127V

10 - 113 PSIG

*If neutral is not available, transformer kit (HS-5030) is required. Refer to instruction manual for installation and electrical requirements.

KM Edge Cube Dimensions[†]



Operating Limits

- Ambient Temp Range
- Water Temp Range
- Water Pressure
- Voltage Range

Service

- Panels easily removed and all components accessible for service.
- Allow 6" (15 cm) clearance at rear, sides, and top for proper air circulation and ease of maintenance/service.

Plumbing

- Icemaker Water Supply Line: Min. 1/4" Nominal ID Copper Water Tubing or Equivalent
- Icemaker Drain Line: Min. 3/4" Nominal ID Hard Pipe or Equivalent
- Water-Cooled Model (Lines Must Be Independent of Icemaker)
 Condenser Water Supply Line: Minimum 1/4" Nominal ID Copper Water Tubing or Equivalent
- Condenser Drain/Return Line: Minimum 1/4" Nominal ID Hard Pipe (open drain system) or Copper Water Tubing (closed loop system) or Equivalent

Water Filter

Please refer to water filter specification sheet for recommendations.

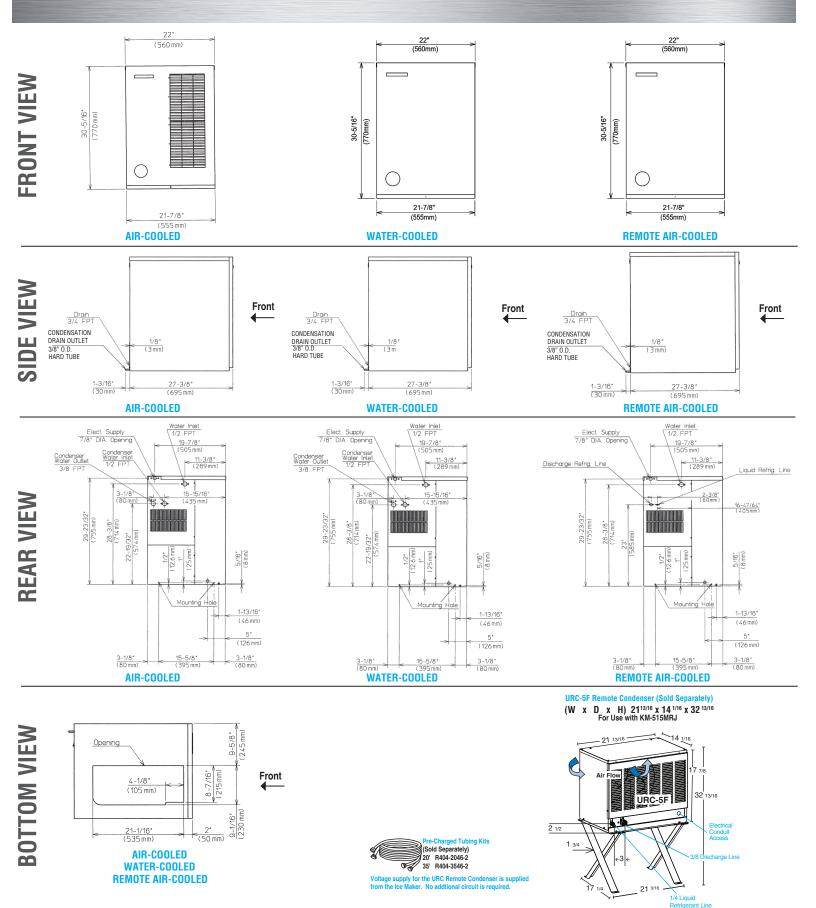
Hoshizaki reserves the right to change specifications without notice.



SLIM-LINE MODULAR CRESCENT CUBER



KM-515M_J 11/08/17 Item # 13139



© HOSHIZAKI AMERICA, INC. 618 Hwy, 74 S., Peachtree City, GA 30269 | TEL 800-438-6087 | FAX 800-345-1325 | www.hoshizakiamerica.com