

# Click here to buy now!



# Combi steamer 1-866-285-1252

Project
Item
Quantity
FCSI section
Approval
Date

#### Model

## Convotherm 4 easyDial

- easvDial
- 7 slide rails
- Gas
- Injection/Spritzer
- Right-hinged door



### **Key features**

- ACS+ operating modes: Steam, combi-steam, hot air
- ACS+ extra functions:
  - Crisp&Tasty 5 moisture-removal settings
  - BakePro 5 levels of traditional baking
  - HumidityPro 5 humidity settings
  - Controllable fan 5 speed settings
- easyDial: all functions are set in one operating level
- Semi-automatic cleaning system
- HygienicCare
- USB port integrated in the control panel
- TriColor indicator ring indicates the current operating status
- Steam generated by injecting water into the cooking chamber
- Right-hinged door

## Standard features

- ACS+ (Advanced Closed System +) operating modes:
  - Steam (86-266°F) with guaranteed steam saturation
  - Combi-steam (86-482°F) with automatic humidity adjustment
  - Hot air (86-482°F) with optimized heat transfer
- HygienicCare food safety provided by antibacterial surfaces:
  - easyDial control panel
  - Door handle and recoil hand shower
- easyDial user interface:
  - Convotherm Dial (C-Dial) central control unit
  - Digital display
  - Retherming function retherm products to peak quality
  - 99 cooking profiles each containing up to 9 steps
- Multi-point core temperature probe
- Door handle with safety latch and slam function
- Data storage for HACCP and pasteurization figures
- Preheat and Cool down function

#### **Options**

- ConvoClean fully automatic cleaning system with optional single-dose dispensing
- Disappearing door more space and added safety (see page 2)
- Ethernet port (LAN)
- Available in various voltages
- Sous-vide probe, external connection
- Core temperature probe, external connection

#### Accessories

- ConvoLink HACCP and cooking-profile management PC
- Signal tower indicates the operating status from a distance
- Banquet system (optionally as a package or individually): Plate rack, mobile shelf rack, transport trolley, thermal cover
- Equipment stands in various sizes and designs
- Racks for cooking and baking
- Stacking kits
- Cleaning products for the fully automatic ConvoClean cleaning system and the semi-automatic cleaning system



Manıtowoc





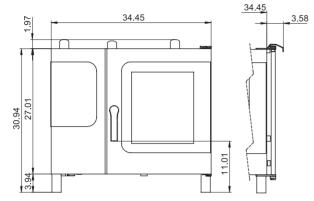
### **Dimensions**

## Weights

#### **Views**

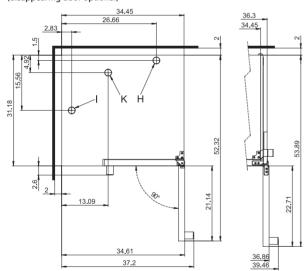
#### Front view

(disappearing door optional)



#### View from above with wall clearances

(disappearing door optional)

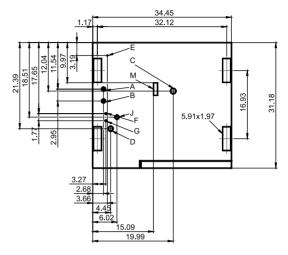


## Installation requirements

Max. absolute appliance inclination during  $$\operatorname{\textsc{max}}$. 2^{\circ} (3.4\%)$ operation*$ 

\* Adjustable appliance feet as standard.

## **Connection positions**



- A Water connections (for water injection)
- **B** Water connections (for cleaning, recoil hand shower)
- C Drain connection (2" I. D.)
- **D** Electrical connection
- **E** Electrical ground
- **F** Rinse-aid connection
- **G** Cleaning-agent connection
- **H** Air vent (2" I. D.)
- I Ventilation port
- J Gas connection
- **K** Exhaust outlet (cooking compartment heating element)
- M Safety overflow 3.2" x 1"

## Dimensions and weights

#### **Dimensions including packaging**

Width x Height x Depth	43.3" x 39.8" x	37"
Weight		
Net weight without options* / accessories	25	1 lbs
Packaging weight	55	lbs
Safety clearances**		
Rear	2'	'
Right (right-hinged door)	2'	'
Right (disappearing door pushed back)	5'	•
Left (18" clearance recommended for service	ce) 2 '	'
Top***	39	)"

<sup>\*</sup> Max. weight of options: 42 lbs.

<sup>\*\*</sup> Minimum clearance from heat sources: 20".

<sup>\*\*\*</sup> Depends on the type of exhaust system and the ceiling's characteristics.



## **Capacity**

## **Electrical specifications**

#### Water

### Loading capacity

<b>3</b> . ,	
Max. number of food containers	
[Unit has 7 slide rails; rail spacing 2.68" max.	]
Steam table pans (12"x20"x1")	6
Steam table pans (12"x20"x2.5")	6
Wire shelves, half size (12"x20")	6
Sheet pans, half size (12"x20")	6
Frying baskets, half size (12"x20")	6
Plates (optional plate rack)	15
Max. loading weight	
Per combi steamer	66 lbs
Per shelf level	33 lbs

## **Electrical supply**

#### 120V 1PH 60Hz \*

Rated power consumption	0.5 kW
Rated current	7.5 A
Power supply wire gauge	14 AWG
Conductor insulation rating	194°F / 90°C

<sup>\*</sup> Prepared for connection to an energy optimizing system.

#### Water connections

Water supply	
Water supply	Two 3/4" I. D. GHT-M (garden hose adapter). The appliance is designed for a permanent hookup to the water supply that uses a connecting hose with a minimum diameter of 1/2"
Flow pressure	22 - 87 PSI / 1.5 - 6 bar
Drain	
Drain version	Permanent hookup (recommended) or funnel waste trap
Туре	2" I. D. (comes elbow-shaped as standard)
Slope for drainpipe	min. 3.5% (2°)

#### Water quality

#### Water connection A\* for water injection

General requirements Drinking water, typically treated

water

(install a water treatment system if necessary)

-- ---

TDS 70 - 125 ppm

Hardness 70 - 125 ppm (4 - 7 gpg)

#### Water connection B\* for cleaning, recoil hand shower

water

TDS 70 - 360 ppm

Hardness 70 - 360 ppm (4 - 21 gpg)

#### Water connections A, B\*

pH value 6.5 - 8.5 
Cl $^{-}$  (chloride) max. 60 ppm 
Cl $_{2}$  (free chlorine) max. 0.2 ppm 
SO $_{4}^{2-}$  (sulfate) max. 150 ppm 
Fe (iron) max. 0.1 ppm 
SiO $_{2}$  (silica) max. 13 ppm 
NH $_{2}$ Cl (monochloramine) max. 0.4 ppm

Temperature max. 104°F / max. 40°C

NOTICE: The owner/operator/purchaser must ensure that the water quality requirements are met. Otherwise the original equipment warranty is void.

<sup>\*</sup> See connection positions diagram, p. 2.



#### **Emissions**

#### **Water consumption**

#### Gas

#### **Emissions**

Heat emission	
Latent	2000 BTU/h
Sensitive	2400 BTU/h
Drain temperature	max. 140°F / 60°C
Decibel rating	max. 70 dBA

## Water consumption

Water connection A*	
Average consumption for cooking	0.61 gph
Required flow rate	0.16 gpm
Water connections A, B	
Average consumption for cooking**	0.92 gph
Required flow rate	3.96 gpm

<sup>\*</sup> Values intended as guide for specifying the water treatment system.

NOTICE: See connection positions diagram, p. 2.

## Gas specifications

Type of gas	Natural gas, propane
Gas connection	1/2" NPT
Flow pressure	
Natural gas	5.5 - 14" WC
Propane	11 - 14" WC
Heat output	For Natural gas, propane
Convection burner	37500 BTU/h

#### **ACCESSORIES**

(For more detailed information, please refer to the Accessories brochure.)

#### Stacking kit

Combinations allowed	6.10 on 6.10
	6.10 on 10.10

#### If combining two gas units

Select the "stacking kit for Convotherm 4 gas units"

## If combining one electrical unit and one gas unit in a stacking kit

Select the "stacking kit for Convotherm 4 electrical units" if:		
Bottom combi steamer	EB/ES	
Top combi steamer	GB/GS	
Select the "stacking kit for Convotherm 4 gas units" if:		
Bottom combi steamer	GB/GS	
Top combi steamer	EB/ES	

#### **Equipment stand**

Standard support surface height 26.38"

#### Please note:

- Please refer to the Installation manual for further technical data and for instructions on installation and setup.
- Convotherm reserves the right of design improvement or modification, as warranted.
- There are numerous federal, national and local laws, regulations and standards. It is the responsibility of the owner and installer to observe these laws, regulations and standards (e.g. fire regulations and health and safety standards).
- Convotherm combi steamers are built to comply with the applicable standards for manufacturers.



978828.20 4 ENG\_USA 95/15. © 2015 Manitowoc. Please note that the product is being continuously improved and that, as a result, these specifications are subject to change without notice

<sup>\*\*</sup> Incl. water required for cooling the wastewater.