Item # \_\_\_\_\_ Quantity

C.S.I. Section 114000

U



701 S Ridge Avenue, Troy, OH 45374 1-888-4HOBART • www.hobartcorp.com

#### MEDIUM SIZE FAST, ECONOMICAL

In a profitable foodservice operation, there's no space, time or budget allowance for inefficient food waste handling. Here are the medium sized disposers that can end food waste storage, removal and clean-up – fast, economically.

#### SPECIFICATIONS

**MOTORS:** Continuous duty rating, equipped with manual reset thermal overload inherent protection. Permanently lubricated ball bearings for upper and lower shaft support.

**HOUSINGS:** Heavy ductile iron upper housing. Ductile gray cast iron lower housing, primed and powder coated. Four bolts fasten the motor unit to the grind chamber, permit easy removal.

**LEGS:** Tubular stainless steel with flange feet to support housing. Adjustable to 1" in either direction.

**MOUNTING:** All Hobart Disposers fasten to 7" I.D. (throat opening) cones. A vinyl isolating ring eliminates metal-to-metal contact at the cone mounting, reduces vibration and noise transmission.

**STATIONARY SHREDDER RING:** Abrasion resistant, heated treated cast ductile iron, 1<sup>3</sup>/<sub>8</sub>" high, 40 grinding teeth.

**FLYWHEEL:** Two hardened ductile iron cutter blocks (fastened to flywheel with loctite) are replaceable, can be indexed for new cutting edges. Hardened cast ductile iron flywheel is 8" diameter.

**MOTOR SHAFT SEAL:** Mechanical face-type seal consists of spring loaded carbon ring insert in chemical resistant neoprene bellows. Mating surfaces are protected from grit or fibers by being recessed into flywheel.

> Complies with ASSE 1009



# FD4/150 FD4/200 FD4/300 FOODWASTE DISPOSERS

**DRAIN CONNECTOR:** The removable outlet flange is tapped for 2" pipe connection.

**DUAL DIRECTIONAL GRINDING:** Hobart Disposers operate in either direction of flywheel rotation. Direction of rotation can be controlled by the operator (to increase life and efficiency of grinding elements – back flywheel free of a "jam") when installed with Control Groups 5 & 6.

**WEIGHT:** Shipping – Approx. 158 lbs. (does not include accessory group or controls).

# Click here to buy now!

# 1-866-285-1252



FD4/150 FD4/200 FD4/300 FOODWASTE DISPOSERS

## FD4/150 FD4/200 FD4/300 **FOODWASTE DISPOSERS**

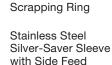
HOBART

701 S Ridge Avenue, Trov, OH 45374 1-888-4HOBART • www.hobartcorp.com

#### ACCESSORY GROUPS

#### **GROUP A**





Nitrile Rubber



Hole

Vacuum Breaker

Water Swirl

#### **GROUP B**



Nitrile Rubber Silver-Saver Splash Guard Ring

GNE Water Swirl



#### **GROUP C**



Nitrile Rubber Silver-Saver Splash Guard Ring



Pre-Rinse Spray with Wall Bracket

#### **GROUP D**



Nitrile Rubber Silver-Saver Splash Guard Ring



7" I.D. Stainless Steel Weld-in Adapter for Sink



**Fixed Direction** Water Inlet for Sink

Vacuum Breaker

# COMPONENTS **CONES-SINK**-Stainless Steel Part No. Cone 15" I.D. w/hole for

ACCESSORY

- water swirl inlet ...... 204007 Cone 18" I.D. w/hole for
- water swirl inlet ...... 204004 Cone 15" I.D. w/out swirl hole .... 204006

Cone 18" I.D. w/out swirl hole .... 204003



Sink 16" x 20" x 7" (7" opening) 

#### WATER INLETS

GUE

Cone Water Swirl Inlet 



Fixed Direction Water Inlet (for sinks 

#### **FLOW CONTROL**



8 Gallons per minute for Models FD/150 through 

#### **CONE COVER -**STAINLESS STEEL



- 15" Cone cover w/feed hole ...... 204024
- 18" Cone Cover w/feed hole ...... 204023

#### **CONE FEEDING ACCESSORIES**

Part No.

Nitrile Rubber Scrapping Ring .... 202113



Stainless Steel Silver-Saver Sleeve with side feed hole...... 203870

#### SILVER-SAVER SPLASH **GUARD RING**



Nitrile Rubber Silver-Saver and Splash Guard Ring (for 7" opening cones, sinks and adapter)..... 202120

#### SINK ADAPTER — Standard **Group D Accessory**



7" I.D. Stainless Steel Adapter for Welding to Sink or Trough ...... 204853

#### VACUUM BREAKERS — Luster Chrome Plated



#### **PRE-RINSE SPRAYS**

PR-3 Heavy-duty Flexible Pre-rinse Spray (38" high with wall bracket) ML-32333



Adapters are available to install Hobart Disposers on existing cones. See Form F7543.






701 S Ridge Avenue, Troy, OH 45374 1-888-4HOBART • www.hobartcorp.com

## FD4/150 FD4/200 FD4/300 FOODWASTE DISPOSERS

#### ELECTRICAL CONTROL GROUPS

Listed by Underwriters Laboratories Inc., for use with FD3 and FD4 Disposers (50 Hz. Electrical Specifications not UL listed)



Model	H.P.	Ph.	Hz.	Volts	Rated Amps
FD4/150	<b>1</b> ½	1	60	120/208-240	16.0/8.0
	<b>1</b> ½	3	60	208-240/480	4.4-4.2/2.1
FD4/200	2	1	60	120/208-240	17.6/8.8
	2	3	60	208-240/480	6.0-5.8/2.9
FD4/300	3	3	60	208-240/480	9.9-9.0/4.5
FD4/150	<b>1</b> ½	1	50	110-120/220-240	15.0/7.5
	<b>1</b> ½	3	50	220-240/380-415	4.8/2.4
FD4/200	2	1	50	110-120/220-240	19.0/9.5
	2	3	50	220-240/380-415	6.3/3.3
FD4/300	3	3	50	220-240/380-415	10.4/5.2

The slant (/) indicates the dual voltage operation accomplished by motor lead connection: follow connecting diagram on motor.

#### SAMPLE SPECIFICATION

#### FD4/200 - B - 4 (240/60/3)

**Electrical Specifications** 

**Electrical Control Group** 

#### **Accessory Group**

#### Model Number

Cut hole 19" for 18" cone. Hole to be 16" for 15" cone.

Solenoid must be installed in upright position.

Disposer may be easily rotated for better drain line connection.

Center line at wall outlet of trap should not be higher than center line of disposer discharge opening

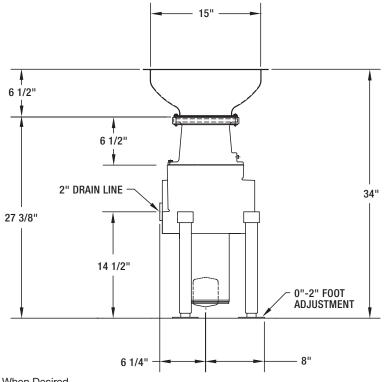
If water pressure is in excess of 60 P.S.I. install a pressure reducing valve.

## FD4/150 FD4/200 FD4/300 FOODWASTE DISPOSERS

HOBART

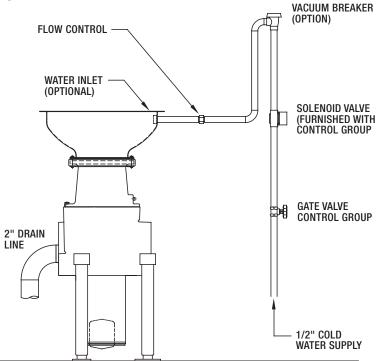
701 S Ridge Avenue, Troy, OH 45374 1-888-4HOBART • www.hobartcorp.com

#### **DETAILS AND DIMENSIONS**



**NOTE:** Specify 15" or 18" Cone When Desired.

#### **TYPICAL INSTALLATION**



As continued product improvement is a policy of Hobart, specifications are subject to change without notice.