FOOD MACHINE ACCESSORY TABLE



HOBART

701 S Ridge Avenue, Troy, OH 45374 1-888-4HOBART • www.hobartcorp.com

STANDARD FEATURES

- Heavy gauge stainless steel tops, legs, and shelves
- Models MIXER-TABLE2, 205025, and 205026 have chrome plated adjustable leveling feet
- Model TABLE-HL2012 has four locking casters

ACCESSORIES

□ Four locking casters Available for Models MIXER-TABLE 2, CUTTER-TABLE3 and CUTTER-TABLE4

MODELS

☐ Model TABLE-HL2012 Mixer Table

Single Shelf Model

 27×32 inches x 26% " inches high Includes 4 locking casters, pre-drilled holes for mixer, 4 pegs for storage of beaters, whips, dough arms, etc.

For use with Hobart 5, 12 and 20 quart mixers

☐ Model MIXER-TABLE2 (205024-1)

Single Shelf Model 20 x 24 inches x 22 inches high For use with Hobart 5, 12 and 20 quart mixers

■ Model CUTTER-TABLE3 (205025) Food Cutter Table

Single Shelf Model

For use with Hobart 84145 or 84186 Food Cutter

■ Model CUTTER-TABLE4 (205026) Food Cutter Table

Double Shelf Model 27 x 32 inches x 31½ inches high

For use with Hobart 84145 or 84186 Food Cutter

Specifications, Details and Dimensions on Inside and Back.



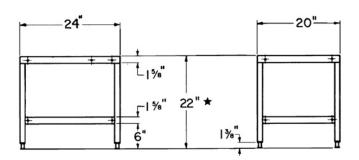
FOOD MACHINE ACCESSORY TABLES



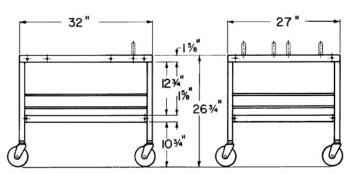
DETAILS AND DIMENSIONS

MIXER TABLES

MODEL MIXER-TABLE2 (205024-1)

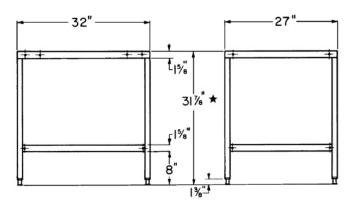


MODEL TABLE-HL2012

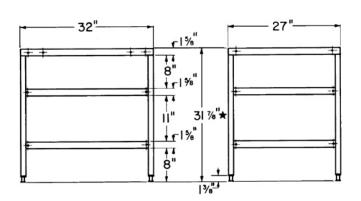


FOOD CUTTER TABLES

MODEL CUTTER-TABLE3 (205025)



MODEL CUTTER-TABLE4 (205026)



* Add 6" to height when ordering tables with casters.

As continued product improvement is a policy of Hobart, specifications are subject to change without notice.