Item # _____

Quantity____

Spec. #

AIA #

Mobile Self-Leveling Cabinets Non-Heated Stainless Steel



Easy field adjustment for plate dispensing height - no tools required

Benefits

- Models available to fit plates from 5" (127 mm) to 12 1/4" (311 mm)
- Easy-Glide[™] design provides quiet, nonstick operation

Construction

- All-welded stainless steel construction
- Corner bumpers protect cabinet, walls and doors

Casters

 4" (102 mm) Lake-Glide[®] casters - all swivel, 2 with brake, extra-load



Specifications

Mobile Cabinet: Mobile cabinets shall be of all-welded stainless steel construction. Cabinets shall have 18-gauge top and 20-gauge sides and bottom and shall include bottom corner bumpers. Cabinet base shall have center clean out hole. Casters shall be 4" (102 mm) diameter extra-load swivel (two with locking brake). Unit shall feature a heavy-duty independent undercarriage frame of galvanized steel to which casters shall be mounted. Units shall be NSF listed.

Dispenser Tubes: Dispenser tubes shall be of welded stainless steel construction and shall drop in to mobile cabinet top openings. Dispensers shall hang from cabinet opening by an 18-gauge flange ring and feature three each 22-gauge vertical side supports welded to 20-gauge bottom plate. Self-leveling dish carriage shall be of welded stainless steel construction and shall travel vertically in dispenser tube with nylon guides for smooth operation. Carriage shall have 22-gauge removable dish platform. Dispensers shall feature flange mounted perimeter extension springs, which are detachable from the dish carriage, to provide adjustment without tools for different weight dishes. Each dispenser shall have a vertical stacking capacity of 25" (635 mm).



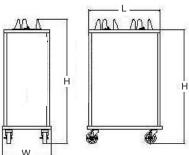
Lakeside Manufacturing, Inc. 4900 West Electric Avenue • West Milwaukee, WI 53219 U.S.A. 800-558-8565 • 414-902-6400 • Fax 414-902-6446 • www.eLakesideFoodservice.com

9

SL-4

Mobile Self-Leveling Cabinets

ADA



Stainless steel dispenser covers

Bottom perimeter bumper

Accommodates

Plate Size

Up to 5"

(Up to 127)

5-1/8" to 5-3/4"

(130 to 146)

5-7/8" to 6-1/2"

(149 to 165)

6-5/8" to 7-1/4'

(168 to 184)

7-3/8" to 8-1/8'

(187 to 206)

8-1/4" to 9-1/8"

(210 to 232)

9-1/4" to 10-1/8"

(235 to 257)

10-1/4" to 11'

(260 to 279)

11-1/4" to 12-1/4"

(286 to 311)

w

181/2"

(470

181/2"

(470

181/2"

(470

181/2"

(470

181/2"

(470

181/2"

(470

181/2"

(470)

181/2"

(470

181⁄2"

Single Stack Models

Optional Accessories

П

Model

5100

5105

5106

5107

5108

5109

5110

5111

5112

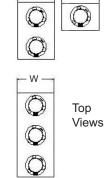
MAN MAN

ADA ADA Ĥ н

AutoCAD drawings available through KCL CADalog

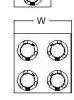
□ 8" (203 mm) vertical one-piece push handle (not available on four stack models)

Non-Heated Stainless Steel



Model Information

Two Stack Models



Ship

Weight

83

(37.7 kg)

83

(37.7 kg)

85

(38.6 kg)

87

(39.5 kg)

94

(42.6 kg)

96

(43.6 kg)

98

105

110

1013) (44.5 kg)

1013) (47.6 kg)

1013) (49.8 kg)

Dimensions

L

32"

813

32"

813

32"

813

32"

813

32"

813

32"

813

32"

813

32'

813

361/2'

927

н

40"

1013)

40"

1013)

40"

1013)

40"

1013)

40"

1013)

40"

1013)

40"

40"

40"

Dir	nensio	ns	Ship		Accommodates	; Di	
V	L	н	Weight	Model	Plate Size	W	
1⁄2"	221⁄2"	40"	74	5200	Up to 5"	18½"	
70	571	1013)	(33.3 kg)	5200	(Up to 127)	(470	
1⁄2"	221/2"	40"	74	5205	5-1/8" to 5-3/4"	181⁄2"	
70	571	1013)	(33.3 kg)	5205	(130 to 146)	(470	
1⁄2"	221/2"	40"	76	5006	5-7/8" to 6-1/2"	181⁄2"	
70	571	1013)	(34.2 kg)	5206	(149 to 165)	(470	
1⁄2"	221⁄2"	40"	79	5207	6-5/8" to 7-1/4"	181⁄2"	
70	571	1013)	(35.6 kg)	5207	(168 to 184)	(470	
1⁄2"	221/2"	40"	85	5208	7-3/8" to 8-1/8"	181⁄2"	
70	571	1013)	(38.3 kg)	5206	(187 to 206)	(470	
1⁄2"	221/2"	40"	87	5209	8-1/4" to 9-1/8"	181⁄2"	
70	571	1013)	(39.2 kg)	5209	(210 to 232)	(470	
1⁄2"	221/2"	40"	89	5210	9-1/4" to 10-1/8"	181⁄2"	
70	571	1013)	(40.1 kg)	5210	(235 to 257)	(470	
1⁄2"	221/2"	40"	90	5211	10-1/4" to 11"	181⁄2"	
70	571	1013)	(40.8 kg)	5211	(260 to 279)	(470	
1⁄2"	221⁄2"	40"	93	5212	11-1/4" to 12-1/4"	20¾	
70	571	1013)	(41.9 kg)	5212	(286 to 311)	(527	

(470

Three Stack Models

	Accommodates	Dii	Dimensions		
Model	Plate Size	w	L	н	Weight
5300	Up to 5"	181⁄2"	46½"	40"	149
5500	(Up to 127)	(470	1178	1013)	(67.7 kg)
5305	5-1/8" to 5-3/4"	181⁄2"	46½"	40"	149
5505	(130 to 146)	(470	1178	1013)	(67.7 kg)
5306	5-7/8" to 6-1/2"	181⁄2"	46½"	40"	152
5500	(149 to 165)	(470	1178	1013)	(70.5 kg)
5307	6-5/8" to 7-1/4"	181⁄2"	46½"	40"	155
5507	(168 to 184)	(470	1178	1013)	(70.5 kg)
5308	7-3/8" to 8-1/8"	181⁄2"	46½"	40"	163
5500	(187 to 206)	(470	1178	1013)	(74.1 kg)
5309	8-1/4" to 9-1/8"	181⁄2"	46½"	40"	164
5509	(210 to 232)	(470	1178	1013)	(74.6 kg)
5310	9-1/4" to 10-1/8"	181⁄2"	46½"	40"	165
5510	(235 to 257)	(470	1178	1013)	(75.0 kg)

LAKESIDE

MOVING FOODSERVICE FORWARD™

Four Stack Models

	Accommodates	Dii	Dimensions		
Model	Plate Size	w	L	н	Weight
5400	Up to 5"	32"	32"	40"	176
5400	(Up to 127)	(813	813	1013)	(80.0 kg)
5405	5-1/8" to 5-3/4"	32"	32"	40"	176
3403	(130 to 146)	(813	813	1013)	(80.0 kg)
5406	5-7/8" to 6-1/2"	32"	32"	40"	177
5400	(149 to 165)	(813	813	1013)	(80.5 kg)
5407	6-5/8" to 7-1/4"	32"	32"	40"	177
5407	(168 to 184)	(813	813	1013)	(80.5 kg)
5408	7-3/8" to 8-1/8"	32"	32"	40"	178
5400	(187 to 206)	(813	813	1013)	(80.9 kg)
5409	8-1/4" to 9-1/8"	32"	32"	40"	183
5409	(210 to 232)	(813	813	1013)	(83.2 kg)
5410	9-1/4" to 10-1/8"	32"	32"	40"	184
5410	(235 to 257)	(813	813	1013)	(83.6 kg)

Measurements in () denote metric millimeters, unless otherwise specified.

Lakeside Manufacturing, Inc.

4900 West Electric Avenue • West Milwaukee, WI 53219 U.S.A. 800-558-8565 • 414-902-6400 • Fax 414-902-6446 • www.eLakesideFoodservice.com

Lit# 1111 SLCRNH



Item # _____

Quantity_____

Mobile Self-Leveling Cabinets Heated - Stainless Steel



Easy Field Adjustment For Plate Dispensing Height Without Tools

Benefits

- Reduce breakage
- Easy to clean and sanitize
- Rolls to where dispensing is needed

Features

- All welded stainless steel construction
- Dispensers are field adustable for dispensing level without tools
- Separate themostatic heat controls for each dispenser

Casters

 Heavy-duty 4" plate-mount, 2 each with brake

Specifications

Mobile Cabinet: Mobile cabinets shall be of all-welded stainless steel construction. Cabinets shall have 18-gauge top and 20-gauge sides and bottom and shall include bottom corner bumpers. Cabinet bottom shall have center clean out hole. Casters shall be 4" (102 mm) diameter extra-load swivel (two with locking brake). Unit shall feature a heavy-duty independent undercarriage frame of galvanized steel to which casters shall be mounted. Units shall be NSF listed. **Dispenser Tubes:** Dispenser tubes shall be of welded stainless steel construction and shall drop into mobile cabinet top openings. Dispensers shall hang from cabinet opening by an 18-gauge flange ring, and feature three each 22-gauge vertical side supports welded to 20-gauge bottom plate. Self-leveling dish carriage shall be of welded stainless steel construction and shall travel vertically in dispenser tube with nylon guides for smooth operation. Carriage shall have 22-gauge removable dish platform. Dispensers shall feature flange mounted perimeter extension springs, which are detachable from the dish carriage, to provide adjustment without tools for different weight dishes. Each dispenser shall have a vertical stacking capacity of 25" (635 mm).

Heating Unit: Unit shall be 120 VAC 60 Hz and shall have 6' (1829 mm) coiled power supply cord with 5-15P NEMA plug (5-20P on Models 6409 and 6410) for 120 VAC. Cabinet shall have interior mounted electrical junction box with twist-lock receptacles for individual power to each dispenser. Dispenser tubes shall be fully enclosed in 22-gauge stainless steel, and have a circular bottom mounted 300 or 450 watt heater element. Heating system shall feature thermostatic control in a tamper protective location with safe high-end shut off. Control shall have infinite settings between low and high temperature cut-outs. Thermostat shall be field adjustable for average interior air temperature between 100° F (38° C) and 175° F (79° C) at middle adjustable thermostatic setting. On-off switch and power indicator light shall be mounted on top flange of dispenser. Average dish temperature rise of 40° F (22° C) above ambient shall be achieved within one hour of initial heating cycle at middle adjustable thermostatic setting. Cabinet and dispenser tubes shall be UL listed.



Lakeside Manufacturing, Inc.

4900 West Electric Avenue • West Milwaukee, WI 53219 U.S.A. 800-558-8565 • 414-902-6400 • Fax 414-902-6446 • www.eLakesideFoodservice.com

Spec.

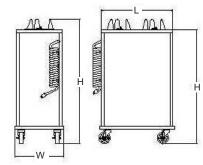
Lit# 1213 SLCRH

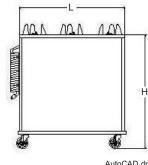
Lakeside reserves the right to modify specifications or discontinue models without prior notification.

SL-5

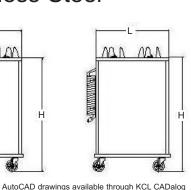
Mobile Self-Leveling Cabinets

Heated - Stainless Steel





Model Information



Top Views

- W -

3

\٨/

W

Single Stack Models

#
≤
₹

					El ser	tota all	
	Accommodates	ווט	nensio	ns	Electrical		Ship
Mod	el Plate Size	W	L	н	Watts	Amps	Weight
640	Up to 5"	18½"	221⁄2"	40"	200	2 5	93
610	(127)	(470	571	1013)	300	2.5	(42.1 kg)
610	5-1/8" to 5-3/4"	181⁄2"	221/2"	40"	300	<u>م د</u>	93
010	5 (130 to 146)	(470	571	1013)	300	2.5	(42.1 kg)
610	5-7/8" to 6-1/2"	181⁄2"	221⁄2"	40"	300	2.5	95
010	(149 to 165)	(470	571	1013)			(42.8 kg)
610	6-5/8" to 7-1/4"	181⁄2"	221/2"	40"	300	2.5	98
010	(168 to 184)	(470	571	1013)	300	2.5	(44.1 kg)
610	• 7-3/8" to 8-1/8"	181⁄2"	221⁄2"	40"	300	2.5	105
010	• (187 to 206)	(470	571	1013)	300		(47.3 kg)
610	8 -1/4" to 9-1/8"	181⁄2"	221/2"	40"	450	3.75	110
010	(210 to 232)	(470	571	1013)	450	3.75	(49.5 kg)
611	9-1/4" to 10-1/8"	181⁄2"	221/2"	40"	450	3.75	115
011	(235 to 257)	(470	571	1013)	430	3.75	(51.8 kg)
611	10-1/4" to 11"	181⁄2"	221/2"	40"	450	0.75	122
011	(235 to 279)	(470	571	1013)	450	3.75	(51.8 kg)
611	10-1/4" to 12-1/4"	181⁄2"	221/2"	40"	450	3.75	122
011	2 (260 to 311)	(470	571	1013)	430	3.75	(55.0 kg)

Two S	Two Stack Models									
Accommodates		Dii	mensio	ons	Electrical		Ship			
Model	Plate Size	w	L	н	Watts	Amps	Weight			
6200	Up to 5" (127)	18½" (470	32" 813	40" 1013)	600	5.0	100 (45.2 kg)			
6205	5-1/8" to 5-3/4" (130 to 146)	18½" (470	32" 813	40" 1013)	600	5.0	100 (45.2 kg)			
6206	5-7/8" to 6-1/2" (149 to 165)	18½" (470	32" 813	40" 1013)	600	5.0	103 (46.7 kg)			
6207	6-5/8" to 7-1/4" (168 to 184)	18½" (470	32" 813	40" 1013)	600	5.0	106 (48.1 kg)			
6208	7-3/8" to 8-1/8" (187 to 206)	18½" (470	32" 813	40" 1013)	600	5.0	117 (53.1 kg)			
6209	8-1/4" to 9-1/8" (210 to 232)	18½" (470	32" 813	40" 1013)	900	7.5	121 (54.9 kg)			
6210	9-1/4" to 10-1/8" (235 to 257)	18½" (470	32" 813	40" 1013)	900	7.5	125 (56.9 kg)			
6211	10-1/4" to 11" (235 to 279)	18½" (470	32" 813	40" 1013)	900	7.5	138 (62.6 kg			
6212	10-1/4" to 12-1/4" (260 to 311)	20¾ (527	36½" 927	40" 1013)	900	7.5	138 (62.6 kg)			

Spec.

Three Stack Models

	Accommodates	Dimensions		Electrical		Ship	
Model	Plate Size	W	L	н	Watts	Amps	Weight
6300	Up to 5" (127)	18½" (470	46½" 1178	40" 1013)	900	7.5	171 (77.4 kg)
6305	5-1/8" to 5-3/4" (130 to 146)	18½" (470	46½" 1178	40" 1013)	900	7.5	171 (77.4 kg)
6306	5-7/8" to 6-1/2" (149 to 165)	18½" (470	46½" 1178	40" 1013)	900	7.5	176 (80.0 kg)
6307	6-5/8" to 7-1/4" (168 to 184)	18½" (470	46½" 1178	40" 1013)	900	7.5	180 (81.8 kg)
6308	7-3/8" to 8-1/8" (187 to 206)	18½" (470	46½" 1178	40" 1013)	900	7.5	192 (87.3 kg)
6309	8-1/4" to 9-1/8" (210 to 232)	18½" (470	46½" 1178	40" 1013)	1350	11.3	169 (89.1 kg)
6310	9-1/4" to 10-1/8" (235 to 257)	18½" (470	46½" 1178	40" 1013)	1350	11.3	200 (90.9 kg)

Accommodates Dimensions Electrical Ship Plate Size Watts Amps Weight W L н Model 32" Up to 5" 32" 40" 188 6400 1200 10.0 (127) (813 813 1013) (85.4 kg) 5-1/8" to 5-3/4' 32' 32" 40" 188 6405 10.0 1200 (130 to 146) 813 1013) (85.4 kg) (813 5-7/8" to 6-1/2' 40" 32 32' 192 6406 1200 10.0 (149 to 165) (87.3 kg) (813 813 1013) 6-5/8" to 7-1/4' 32" 32" 40" 193 6407 1200 10.0 (168 to 184) (813 813 1013) (87.4 kg) 7-3/8" to 8-1/8' 32" 32" 40" 220 6408 1200 10.1 (187 to 206) (813 813 1013) (100.0 kg) 8-1/4" to 9-1/8' 32" 32" 40" 222 6409 1800 15.0 (210 to 232) (813 813 1013) (100.1 kg) 9-1/4" to 10-1/8' 32" 32" 40" 225 6410 1800 15.0 (235 to 257) (813 813 1013) (102.3 kg)

Options

- Perimeter bumper
- □ 208/240 VAC 60HZ
- □ 220 VAC 50Hz

Stainless steel dispenser covers

- Push handle, vertical one-piece
- (2- and 3-stack models only)



Lakeside Manufacturing, Inc.

Four Stack Models

4900 West Electric Avenue • West Milwaukee, WI 53219 U.S.A. 800-558-8565 • 414-902-6400 • Fax 414-902-6446 • www.eLakesideFoodservice.com

SL-5

Measurements in () denote metric millimeters, unless otherwise specified.