FUE

PROJECT:

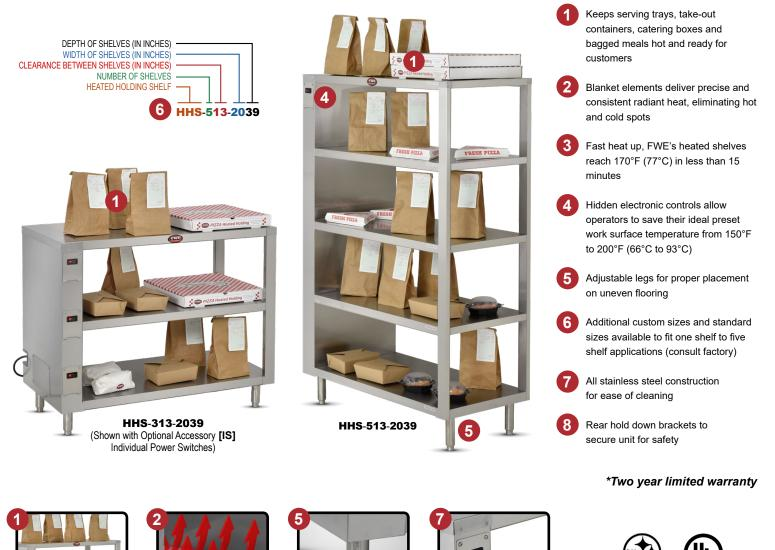
HEATED HOLDING SHELVES

QUANTITY:

For Serving Trays, Takeout Containers, Catering Boxes and Bagged Meals


RADIANT "HHS" SERIES

For kitchen expediting areas, self-service displays, point of sale, and "order-ahead" pick-up staging, FWE's heated shelves keep your "ready-to-eat" guest meals and "to-go orders" hot and safe, with quick access - high visibility format





Items Kept Hot and Ready



Blanket Elements Deliver Precise & Consistent Radiant Heat



6" Adjustable Legs



All Stainless Steel Construction

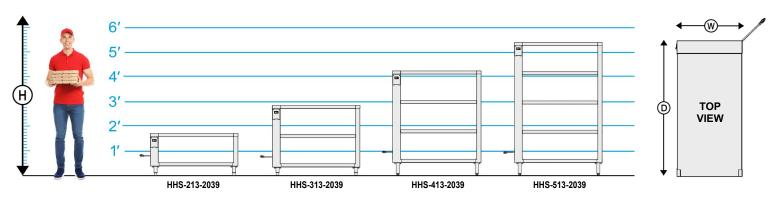




QUANTITY:

SPECIFICATIONS:

HEATED HOLDING SHELVES



	OVERALL EXTERIOR DIMENSIONS IN. (mm)							
MODEL NUMBER	SHELF WIDE "W"	SHELF DEEP "D"	SHELF CLEARANCE	HIGH "H"	DEEP "D"	WIDE "W" [B]	SHIP WT . LBS. (KG)	LEG SIZE
HHS-213-2039	20″	39″	13″	20″ (508)	43″ (1092)	20.25" (515)	195 (89)	4″
HHS-313-2039	20″	39″	13″	34.25″ (870)	43″ (1092)	20.25" (515)	215 (98)	4″
HHS-413-2039	20″	39″	13″	50.5″ (1283)	43" (1092)	20.25" (515)	255 (116)	6″
HHS-513-2039	20″	39″	13″	64.75″ (1645)	43″ (1092)	20.25" (515)	330 (150)	6″

[A] Standard depth is 39". Custom depth available. Consult factory.

 [B] Width can be modified to meet customer requirements. Consult factory. Unit available with optional **Individual Power Switches on each shelf**, [add "**IS**"] to end of model.

ELECTRICAL DATA								
MODEL NUMBER	HHS-2	13-2039	HHS-313-2039					
VOLTS	120	220-240	120	220-240				
WATTS	694	826	1041	1239				
AMPS	5.8	3.4	8.7	5.2				
HERTZ	50/60	0/60 50/60 50/60		50/60				
PHASE	Single	Single	Single	Single				
PLUG USA	5-15P	6-15P	5-15P	6-15P				
PLUG CANADA	5-15P	6-15P	5-15P	6-15P				
MODEL NUMBER	HHS-4	13-2039	HHS-513-2039					
VOLTS	120	220-240	120	220-240				
WATTS	1388	1652	1735	2065				
AMPS	11.6	6.9	14.5	8.6				
HERTZ	50/60	50/60	50/60	50/60				
PHASE	Single	Single	Single	Single				
PLUG USA	5-15P	6-15P	5-15P*	6-15P				
PLUG CANADA	5-15P	6-15P	5-20P	6-15P				

*Dedicated circuit.

CONSTRUCTION. Heliarc welded, single unit construction of stainless steel; 16 gauge outsidecorners, 20 gauge shelves, 22 gauge stainless steel polished exterior wall (18 gauge stainless steel polished exterior wall on individual switch per shelf models). Rear hold down brackets to secure unit for safety. **INSULATION.** High density fiberglass insulation throughout each shelf.

LEGS. Each leg shall have a reinforced 10 gauge mounting plate welded to base of unit. ELECTRICAL CHARACTERISTICS. 3 wire grounded tri-directional power cord and plug, rear mounted for safety. See electrical data chart above for amperage, receptacle configuration and dedicated circuit information.

HEATING SYSTEM/CONTROLS.

Radiant heat system shall include a blanket heating element system. Controls shall include a master ON/OFF switch with power indicator light. Adjustable temperature range from 150°F to 200°F (66°C to 93°C). Standard factory preset to 170°F (77°C). **INSTALLATION.** Unit should not be installed in an area where adverse environmental conditions are present.

OPTIONAL ACCESSORIES ELECTRICAL

- Individual Power Switches [IS]
 SPACINGS
 Custom shelf size and spacing
 - Custom shelf size and spacing CASTERS
- Legs with flanged feet
 EXTRAS
 Enclosed on Three Sic
- Enclosed on Three Sides
 Powder coating



FOOD WARMING EQUIPMENT COMPANY, INC. 5599 HWY. 31 W. Portland, TN 37148 800-222-4393 | WWW.FWE.COM | SALES@FWE.COM



FWE products may be covered under one or more of the following U.S. patents: 288,299,238,300,3,952,609,4,1 92,991. All rights reserved. All specifications subject to change without notice. Errors subject to correction. © 19 Food Warming Equipment Company, Inc. | R.19.03