

INDIG® NXT

iT0450 Ice Cube Machine



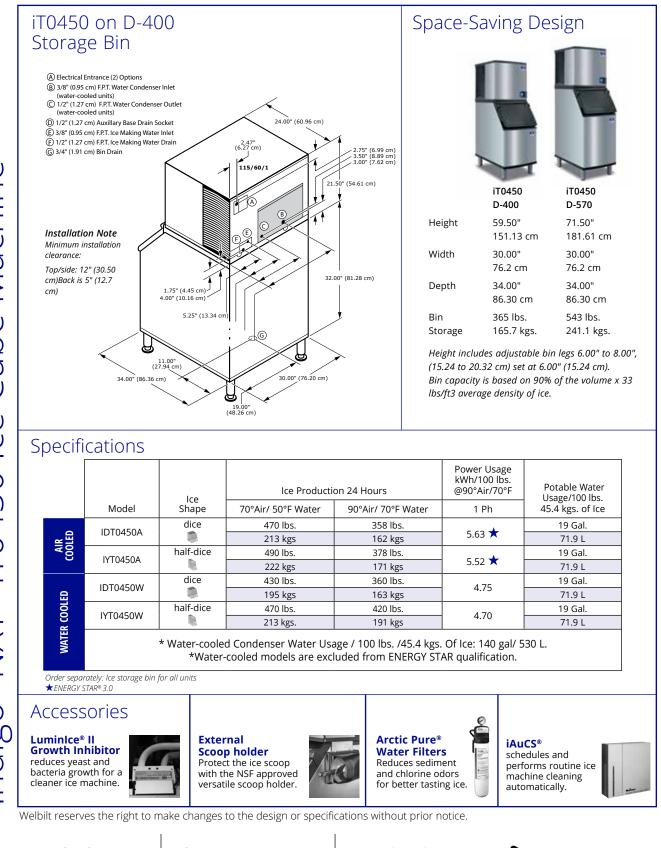
2110 South 26th Street Manitowoc, WI 54220 Tel: 1.920.682.0161 Fax: 1.920.683.7589

www.manitowocice.com









2110 South 26th Street Manitowoc, WI 54220 Tel: 1.920.682.0161 Fax: 1.920.683.7589 www.manitowocice.com 6478 01/18





Ice Storage Bins

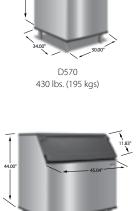


D Bins .75" (1.90 cm) Bin drain



210 lbs. (95 kgs)





D970 710 lbs. (323 kgs)

D Bin Features

New Sanitary Scoop Ergonomic NSF approved sanitary ice scoop included with each bin. Built-in knuckle and thumb guard. Unique molded retaining lip allows maximum scooping every time. Per scoop capacity approximately 5.3/ lbs (2.4 kg)

Scoop Holder options New built-in scoop holder, keeps the ice scoop handle above the ice, or purchases the optional NSF approved External Scoop Holder Kit # K00461. (Available January 2018)

New Door design Clever built in side grips allow you to lift the bin door from anywhere you are standing (left, right or center) even when you have just one hand free.

Warranty

Bin & Accessories: 3 Year Parts & Labor.

Foamed Insulated Door

Insulates the ice bin, reduces sweat on the door, helps keep ice lasting longer.

Stay up door Unique cammed bin door self-latch keeps the door in the open position and keeps the employee safe when scooping ice.

Ergonomic Door design Door is angled 53 degrees to allow for easier access to the ice in the bin especially when scooping from the bottom.

Duratech Metal Finish Manitowoc exterior material has better corrosion resistance than stainless steel, is smudge resistant and easy to keep clean.

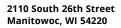
New Bin liner Polyurethane Artic Blue bin liner accentuates the crisp clear ice from a Manitowoc Ice Machine.

ce Storage Bins

				D-Bin C	apacities			D-Bin Dimensions						
			ication lacity		7 AHRI acity		8 AHRI acity	He	ight	Wi	idth	De	pth	
	D Bin Model	lbs.	kgs	lbs.	kgs.	Cu. ft	Cu. M	in.	cm	in.	cm	in.	cm	
22.00"	D320	264	119.90	210	95.25	8.9	0.25	38	96.5	22	55.9	34	86.4	
120	D420	383	173.79	310	140.61	12.9	0.37	50	127	22	55.9	34	86.4	
141 kgs)	D400	365	165.70	290	131.54	12.3	0.35	38	96.5	30	76.2	34	86.4	
	D570	532	241.14	430	195.05	17.9	0.51	50	127	30	76.2	34	86.4	
	D970	882	400.11	710	322.05	29.7	0.84	50	127	48	121.9	34	86.4 86.4 86.4 86.4	
	*Application Capacity is based on 90% of the volume x 33 lbs/ft3 average density of ice. Ice must be managed **2017 Approved AHRI capacity is based on 80% of the total volume x 30 lbs/ft3 average density of ice							Above bin heights include leg height of of 6" / 15.24 cm All bins include sanitary plastic ice scoop and one set of adjustable (6 in to 7.75 in / 15.24 to 20.32 cm) chrome legs External Scoop holder order separately Kit # 000461						



Welbilt reserves the right to make changes to the design or specifications without prior notice.



Tel: 1.920.682.0161 Fax: 1.920.683.7589

www.manitowocice.com 6453B 09/18





MANITOWOC[®]



				Indi	go Ice Ma	achines S	eries					
Machine		iT420	iT620	i300	iT450	iT500	iF60 iF600		,	iF1400C iF1800C iF2100C	iT1500, iT1900	
Machine Capacity @90/70 F		375	465	240	378	440	555, 5	530 710, 71	4 950, 1000	1200 1470 1600	1360, 1455	
Bins	Bin Cap	Width	22"	22"	30"	30"	30"	30	' 30"	30"	30"	48"
D320	264	22"	*	*								
D420	383	22"	*	*								
D400	365	30"	K00472	K00472	*	*	*	*	NR	NR	NR	
D570	532	30"	K00472	K00472	*	*	*	*	*	*	NR	
D970	882	48"	NR	NR	NR	K00470	K00470	K004	70 K0047	0 K00470	K00471 + K00470	*
				Manitowo	oc Flaker	and Nug	get Mach	nines				
		Machine	RNS0308 & RNF320	RFS0300 &RFF320	RNF620	RFF06	20 RNF	1020	RFF1220	RNF1100	RFF1300	RFF22000
Machine cap			251	286	451	540	8	25	958	825	874	1702
Bins	Bin ca	9 Width	22"	22"	22"	22"	2	2"	22"	30"	30"	36.7"
D320	264	22"	*	*	NR NR		١	NR				
D420	383	22"	*	*	* *		1	NR		NR		
D400	365	30"	K00472	K00472	K00472 K00		'2 NR		NR	NR	NR	
D570	532	30"	NR	K00472	K00472	2 K004	72	١R	NR	*	*	
D970 882		48"	NR	NR	K00473	3 K004	73	473 if sed.	K00473 if 2 used.	K00470	K00470	K00470

An optional adapter is required when putting a narrower ice machine on a wider bin.

* No adapter is needed

NR= Not Recommend. Bin too small or too large for application.

Putting a wider machine on narrower bin is not an option. Machines side by side must be water cooled or remote.

Application Bin Capacity shown in lbs using the AHRI rating based on 90% of total volume x 33 lbs/ft3 average density of ice.

Machine capacity shown in lbs/24hrs using the AHRI rating base at 90F ambient, 70F water temperature

ce Storage Bins

Available Accessories See price book for replacement: scoops, legs, specialty legs and casters

K00146 Convenient Ice Bagger

Includes bagger, D-bin adapter, and 250 bags and ties (Not for D320 or D400) Order K00068 replacement bags

Scoop Holder NSF approved. Can be mounted on the left or right side of bins, horizontally or vertically or on a wall.

K00461 External



Welbilt reserves the right to make changes to the design or specifications without prior notice.

2110 South 26th Street Manitowoc, WI 54220

Tel: 1.920.682.0161 Fax: 1.920.683.7589

www.manitowocice.com 6453B 09/18

K00463 Metal Scoop

Indestructible NFS approved

aluminum alloy with sanitary

knuckle and thumb guard.

Works with K00461 external

scoop holder or hangs inside

the D-Bin series. Limited life

time guarantee. (Available

October 2018)



Securely fast the Indigo^v ice machine head to the pre-drilled inserts on the back of the D-bin series. Stainless steel flanged feet attach to bin and can be screwed to the floor

